

European Journal of Educational Research

Volume 12, Issue 1, 239 - 251.

ISSN: 2165-8714 http://www.eu-jer.com/

Project-Based and Flipped Learning in the Classroom: A Strategy for **Enhancing Students' Scientific Literacy**

Arif Sholahuddin* Universitas Lambung Mangkurat Banjarmasin, **INDONESIA**

Nadva Anjuni Universitas Lambung Mangkurat Banjarmasin, INDONESIA

Lenv Universitas Lambung Mangkurat Banjarmasin, INDONESIA

Chatree Faikhamta Kasetsart University, THAILAND

Received: June 18, 2022 • Revised: October 16, 2022 • Accepted: December 13, 2022

Abstract: Scientific literacy is a critical competency for people to take an essential role in science, technology, and social advancement. It is important to note that this competence is still a problem for most students worldwide. Therefore, this study analysed students' scientific literacy differences between a project-based learning flipped classroom (PjBL-FC) and a project-based learning (PiBL) class assisted by learning resources in wetlands environments. This quasi-experimental study used a non-equivalent control group design involving Class X Senior High School as the sample. The data were inferentially analysed by t-test. The results showed that the scientific literacy of students in the class that applied the PjBL-FC was better than those who applied only PjBL. Furthermore, all the indicators reach the high to very high category except the ability to propose a hypothesis, which is in the medium category. It was concluded that flipped classroom makes the PjBL take place more efficiently and effectively. Further studies can be carried out to determine how students use the learning materials, how teachers design the PjBL strategy in an online platform, their effect on scientific literacy, and how to combine PjBL with other approaches.

Keywords: Environment-based learning resources, flipped classrooms, project-based learning, scientific literacy

To cite this article: Sholahuddin, E., Anjuni, N., Leny, & Faikhamta, C. (2023). Project-based and flipped learning in the classroom: A strategy for enhancing students' scientific literacy. European Journal of Educational Research, 12(1), 239-251. https://doi.org/10.12973/eu-jer.12.1.239

Introduction

Scientific literacy (SL) is a person's ability to engage with science-related issues and ideas as a reflective citizen. Furthermore, it is defined operationally as the ability to use scientific knowledge and process to identify questions and draw evidence-based conclusions (Dani, 2009; Organisation for Economic Cooperation and Development [OECD], 2015; Rahayu, 2017). There are three skills involved: scientifically explaining phenomena (based on facts and ideas), evaluating and designing inquiry, and interpreting data and evidence (OECD, 2015).

Scientific literacy has become a part of global citizenship education (GCE), which is essential to equip students to understand issues and becomes literate citizens (Yusof et al., 2019). Therefore, students will be ready to take an essential role in science, technology, and social advancement. The science curriculum must contribute by providing a learning experience for students to face in the future. The content needs to be relevant to local and global developments; hence, students will practice appropriate decision-making (science-based social issues) (Yacoubian, 2018).

However, the achievement of scientific literacy still needs to improve among students in various countries involved in the PISA test. About 72% of the student's scientific literacy is at levels 1 to 2, 36% at 3, and only 1% at 4 (OECD, 2019). In this case, 60% of Indonesian students are still below level 2 of the total six (OECD, 2019). Most of them are just beginning to have the competence to be involved in reasoning about science and technology and related issues. They can only apply basic or everyday scientific knowledge and investigation in known contexts. Sukowati et al. (2017) reported that 10th graders of Senior High School (aged 14-15 years) showed an average scientific literacy test in the low category. Furthermore, Merta et al. (2020) found that 48% of Junior High School students have scientific literacy skills in the low to deficient category.



Corresponding author:

Arif Sholahuddin, Chemistry Education Department Faculty of Education Universitas Lambung Mangkurat Banjarmasin, Indonesia.

[⊠] arif.science.edu@ulm.ac.id

The low level is closely related to how the learning process occurs in the classroom (Ardianto & Rubini, 2016). Science subjects such as biology, chemistry, and physics have defined scientific literacy as a goal that needs to be achieved during the learning process. The use of inappropriate strategies has resulted in scientific literacy not being appropriately trained. Therefore, students cannot relate their knowledge to natural phenomena (Rosana et al., 2020) or problems encountered in their daily lives.

Several studies reported the success of using problem-solving-based learning models in science learning. The application of guided inquiry (Merta et al., 2020; Prasetya et al., 2019) and the project-based learning (PjBL) model (Sholahuddin et al., 2021) significantly improved scientific literacy. Compared to other problem-solving-based strategies, PjBL has an advantage because the learning is done through solving real-life problems in the form of projects (Cörvers et al., 2016). Through the PjBL model, students can master concepts and develop problem-solving and social skills (Afriana et al., 2016; Mosier et al., 2016; Mutakinati et al., 2018; Tseng et al., 2013). However, the application of PjBL has a disadvantage in that it takes a longer time. Because students must understand the problems, design, and complete specific projects that are often impossible to do during class hours. Therefore, students need to be guided and supported effectively; emphasis should be given to effective time management and student self-management (Kokotsaki et al., 2016; Sholahuddin et al., 2021).

Several studies reported that the flipped classroom approach reduced the time needed for learning, and the learning process was efficient. This approach inverts the traditional classroom by introducing course concepts before class, allowing teachers to guide each student through active, practical, and innovative applications of the course principles (Academy of Active Learning Arts and Sciences [AALAS], n.d.; Chen et al., 2014). Students can independently study the learning materials using teachers' guidance in modules, worksheets, videos, or other forms before classroom learning. The most frequently reported advantage of the flipped classroom is the improvement of student performance (Akçayır & Akçayır, 2018; Jdaitawi, 2019; Knutas et al., 2016; Strelan et al., 2020; Wei et al., 2020). When they learn in class, the teachers focus on facilitating group work or important activities to explore and complete projects. Therefore, the lesson time is more effective and increases creativity and performance compared to the traditional approach (Al-Zahrani, 2015; Olakanmi, 2016). It also increases motivation and cognitive load to support learning goals (Abeysekera & Dawson, 2015). The flipped classroom was proven successful in increasing students' enthusiasm for learning, providing more opportunities for peer interaction, self-preparing before the class meeting, and obtaining immediate instructor feedback (Zainuddin, 2017).

Based on the above reasons, this study combined PjBL and flipped classrooms to streamline the time for implementing learning and still benefit the PjBL's advantages in fostering scientific literacy, social skills, and self-directed learning through authentic project completion. One of the best practices was reported by Chua and Islam (2021), but it was conducted on a second-year engineering student. Also, PjBL-FC increased fundamental formative knowledge, problem-solving abilities, and artefacts (design skills and creativity) performance compared to traditional PjBL. At the secondary school level, the flipped classroom was more beneficial to students at the middle mathematics level compared to those at high or low levels (Wei et al., 2020).

The approach has been carried out in higher education, including postgraduate students, some at the secondary level and very little at the elementary school (Cheng et al., 2019; Goedhart et al., 2019; Strelan et al., 2020). The application of flipped classrooms in some undergraduate lectures does not show any difference in learning outcomes compared to traditional classes that apply the method (Cabi, 2018; Gillette et al., 2018). This fact is presumed due to the development level of student learning autonomy. Also, the flipped classroom provides structured, active, and problem-solving learning and requires students' autonomy, such as PjBL. Even though it has been implemented in various fields (Cheng et al., 2019; Strelan et al., 2020), the application combined with PjBL at lower educational levels is still a challenge. Most studies related to the implementation were carried out as a single strategy, and some were combined with others, such as PjBL. It also requires adjusting to the lower level of students' learning autonomy due to their personality development.

This study utilized resources from the environment to provide more meaningful learning. Using resources from the students' environment will help them construct the knowledge and experience they already have with the new concepts being taught (Kristyowati & Purwanto, 2019; Sholahuddin, 2015). The social environment or local potential is proven to indefinitely improve the knowledge of science materials (Hadi et al., 2020). A wetlands area comprises a river environment, swamp, freshwater, brackish water, or salt, including areas of marine water with a depth that at low tide does not exceed six meters that are always flooded in the year (Adeleke, 2019; Wetlands International, n.d.).

The PjBL strategy was widely applied separately from the flipped classroom (FC) approach. The previous studies above showed that implementing PjBL has successfully increased student involvement in learning, knowledge, and various skills, including problem-solving skills and scientific literacy. However, the learning process takes a long time. At the same time, the flipped classroom approach was proven to streamline students' learning time because they have started learning before they take part in the classroom learning. During the classroom meeting they focus more on deepening the learning material and solving the problems. Therefore, the combination of PjBL with a flipped classroom is thought to have an impact on the achievement of students' scientific literacy more efficiently. Meanwhile, the use of learning

resources that are close to the student's environment provides motivating and meaningful learning for students of the secondary school level. Based on the facts, this study collaborates the project-based learning flipped classroom (PjBL-FC) approach in learning electrolyte and non-electrolyte concepts. Furthermore, it used the wetland's environment to improve scientific literacy efficiently. This learning source is fruits grown in wetlands, peat soils, and water from wetlands relating to electrolyte and non-electrolyte solutions.

This study aims to analyse scientific literacy differences between classes using the PjBL-FC and the PjBL model supported by the wetlands environment resources. This study will theoretically contribute to the advantages of combining PjBL and flipped classrooms in facilitating knowledge construction through chemistry learning and its impact on increasing scientific literacy. This study also helps teachers to design an effective and efficient chemistry learning through PjBL and Flipped Classroom strategies.

Methodology

Study Design

This study used a quasi-experimental method with a pretest-posttest non-equivalent control group design (Fraenkel et al., 2012). Furthermore, it was carried out in the even semester of the 2019/2020 academic year.

Sample and Data Collection

The participants were selected using the cluster random sampling technique. The research samples were grade 10 of mathematics and science specialization class (MSSC) 2 (the experimental class), and *the MSSC* 1 (as control class) of the Senior High Schools in Banjarmasin South Kalimantan, Indonesia. Each class sample consists of 36 students. The experimental class consisted of 10 male and 26 female students, while the control class consisted of 9 male and 27 female students. The experimental class applied the PjBL-FC, while the control used only the PjBL with the same learning resources. Both students in the experimental and control classes have an average age between 13-14 years. The placement of students in all classes of participating schools was carried out randomly so that each class was a mixture of students with various academic abilities and socioeconomic statuses. However, most students have the moderate academic ability and come from economically well-off families. They already have experience participating in individual and collaborative learning and conducting discussions and presentations in class. In addition, they have studied several chemical concepts in the previous semester, such as the scientific method and the nature of chemistry, atomic models, the periodic table and atomic properties, chemical bonds, valence shell electron pair repulsion theory, and the interaction of ions, atoms, and molecules and their relationship to the nature of matter.

The class that used the PjBL-FC carried out learning in 2 stages, namely pre-class (at home or outer class) and in-class (face-to-face activities), while the control only used face-to-face activities as a usual learning process. The pre-class activities were the first stage in a flipped classroom where students read the learning materials and related videos before entering class. Besides, they were given project assignments related to the learning material before the class. Teachers require students to ask at least one question during learning to ascertain whether they have studied the material. This design was applied to the chemistry learning of electrolytes and non-electrolytes over four meetings in 4 weeks. The stages of the PjBL-FC are presented in Table 1.

Stages	The flipped classroom activities				
Project	Pre-class:				
determination	The teacher gives the learning materials to the students before entering the class. Students learn				
(Orienting)	independently outside the class or at home and look for more related literature to have prior				
	knowledge before the next class.				
	Class:				
	Students determine project themes/topics based on the assignments given by teachers.				
	This stage train students' ability to process and correct predictions.				
The project	Pre-class:				
design	Students read the learning materials and listen to related videos. Furthermore, they design the				
(Framing)	steps of project activities from the beginning to the end and determine the schedule.				
	Class:				
	Students establish their project design, steps, and schedule by discussing it in their groups.				
	Students complete the project design in class, including estimated schedules, which shortens the				
	time spent. Students describe the steps to be carried out in a detailed, complete, and realistic				
	manner; hence, skills such as identifying, using, and producing explanatory and representation				
	models can be improved.				

Table 1. The Stages of the PjBL-FC (Arends, 2012; Brundiers & Wiek, 2013)

Stages	The flipped classroom activities						
Project	Pre-class:						
completion	Students prepare whatever they need to implement their projects.						
(Doing)	Class:						
	Each participant work on the project following their design. The design and schedule that have been made are then carried out at the project completion stage. A project monitoring checklist is provided on the student's worksheet, which has to be filled out. It consists of 3 parts, namely preparation, implementation, and publication. The preparation stage contains a list of implementation plans. This stage allows students to distribute tasks evenly to group members according to the planned design and schedule. The publication stage aims to help students prepare everything needed when delivering the results. At the completion stage, students are trained to identify questions or problems during the implementation and provide solutions. They also practice connecting facts or objects in the environment with scientific knowledge about						
	electrolytes and non-electrolytes. This learning process will foster scientific literacy skills in						
D	explaining the potential implications of scientific knowledge on society.						
Presentation	Pre-class:						
of Work	Students prepare the tools they need to present their projects.						
(Presenting)	Class:						
	Students present/publish project results to their peers and teachers. Other students can provide evaluations in the form of responses to questions, suggestions, or improvements. This stage fosters scientific literacy skills in analysing, interpreting, and drawing conclusions based on the data.						
Evaluating the	Pre-class:						
process and	Learning materials are given to the students before entering class.						
work	Class:						
(Evaluating)	Students and teachers reflect on the activities and the completed project. Students and teachers evaluate the process and the results presented by each group. Teachers provide clarification and reinforcement; hence, students can determine whether the work is correct. This stage fosters scientific literacy skills to identify assumptions, evidence, and reasons for certain scientific statements.						

Data collection was carried out using an essay test or open-ended question to measure the students' scientific literacy. The test instrument consists of 10 items of essay form arranged based on the PISA indicators with the qualifications, as shown in Table 2. The indicators of scientific literacy (OECD, 2015) include (a) Explaining scientific phenomena. This indicator involves repeating and applying the appropriate knowledge, explaining the potential implications for society and identifying, using, and generalizing representation. (b) Evaluating and designing scientific research. This indicator involves offering explanatory hypotheses, identifying questions explored in a given scientific study, proposing how to explore the questions, and evaluating how to explore the questions. (c) Interpreting data and evidence. This indicator involves analysing and interpreting the data and drawing appropriate conclusions, changing the data from one representation to another, and identifying assumptions, evidence, and reasons for related scientific statements.

Parameters	Method	Index / Coefficient	Category	Reference
Content Validity	Aiken's V validity coefficient	.95-1.00	Valid	Nair et al., 2017
Reliability	Cronbach's Alpha	.91	High	Arikunto, 2015
Difficulty index	Difficulty index	.56	Average	Arikunto, 2015
Discrimination index	Discrimination index	.45	Good.	Arikunto, 2015

Table 2. The Qualification of Scientific Literacy Test Instruments

Analysing of Data

The data were first subjected to prerequisite tests of normality (*Liliefors*, L_0) and homogeneity (*F test* at $\alpha = .05$) before being analysed with the unpaired *t-test*. Furthermore, the data were analysed for their N-gains to determine the increase in scientific literacy before and after learning. The *N-gain* classifications score are $\langle g \rangle = .7$ to 1.0 (Good), $.3 \leq \langle g \rangle \leq .7$ (Moderate) and $\langle .3 \rangle$ (Low) (Hake, 2002). The categorizations of scientific literacy are as follows: 0-20 = very low, 21-40 = low, 41-60 = moderate, 61-80 = high, and 81-100 = very high.

Table 1. Continued

Findings/Results

Scientific Literacy

Based on the application of the PjBL-FC and PjBL models, the scores of Students' Scientific Literacy Skills in the experimental and control classes are presented in Table 3.

	-	Experime	ental Class	Control Class	
No.	Skills	Pre-test PjBL-FC	Post-test PjBL-FC	Pre-test PjBL	Post-test PjBL
1	Explaining scientific phenomena	36.11	89.81	29.32	78.09
2	Evaluating and designing a scientific study	22.92	72.92	22.22	65.97
3	Interpret data and evidence	16.05	84.73	14.50	72.84
	Average	24.76	81.11	22.04	71.67
	N-gain	.74		.62	

Table 3. The Score of Students' Scientific Literacy Skills

Meanwhile, the achievement of SL in both classes based on the indicators is presented in Figure 1. Based on the data, all the measured indicators reached an average score of > 61 or were in a good category. The highest achievement indicator in the PjBL-FC and PjBL classes was repeating and applying the appropriate knowledge.

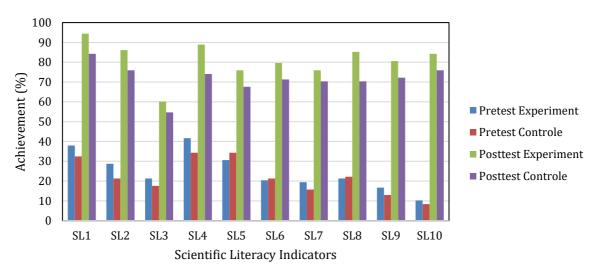


Figure 1. The Achievement of Scientific Literacy

Description:

- SL1: Repeating and applying the appropriate knowledge
- SL2: Explaining the potential implications of scientific knowledge for society
- SL3: Offering a hypothetical explanation
- SL4: Identifying, using, and generalizing the picture
- SL5: Identifying questions explored in the given scientific study
- SL6: Proposing how to explore the given questions scientifically
- SL7: Evaluating how to explore the given questions scientifically
- SL8: Analysing and interpreting the data and drawing appropriate conclusions
- SL9: Changing the data from one representation to another
- SL10: Identifying assumptions, evidence, and the reasons for scientific statements.

Normality Test

The summary of the normality test data in the experimental and control class is presented in Table 4. According to the results, the pre-test and post-test scientific literacy data distribution of students in the two classes are normally distributed.

Results	Class	Ν	Lo	Ltable	$L \alpha = .05$	Conclusion
Pre-test	Experiment	36	.136	.148	L ₀ <l<sub>table</l<sub>	Normal
	control	36	.133	.148	$L_0 < L_{table}$	Normal
Post-test	experiment	36	.067	.148	L ₀ <l<sub>table</l<sub>	Normal
	Control	36	.084	.148	L ₀ <l<sub>table</l<sub>	Normal

Table 4. The Summary of Normality Test of Scientific Literacy Data

Homogeneity test

The summary of the normality test data using the F test in the experimental and control class is presented in Table 5. According to the results, variants of students' scientific literacy data from two classes before and after being treated are the same.

Results for ClassClass df SD² $F_{\alpha} = .05$ Conclusion Fcount **F**table 35 Experiment 249.13 Fcount < Ftable 1.33 Pre-test 1.76 Homogeneous Control 35 186.84 Experiment 35 57.13 Fcount < Ftable .53 1.76 Post-test Homogeneous Control 35 108.26

Table 5. The Summary of Homogeneity Test of Scientific Literacy Data

t-test

The summary of t-test data in the experimental and control class that was normal and homogeneous is presented in Table 6. According to the results, the scientific literacy of the experimental class was better than the control after following the learning process.

Table 6. The Summary of t-test of Scientific Literacy Data

Results	Class	df	$\overline{\mathbf{X}}$	SD ²	t _{count}	t _{table}	t _α =.05	Conclusion
Pre-test	Experiment	35	24.76	249.13	.78	1.99	$t_{count} < t_{table}$	Not significantly different
Fle-lest	Control	55	22.04	186.84	.70	1.99		Not significantly unlefent
Post-test	Experiment	25	81.11	57.13	4.41	1.99	$t_{count} > t_{table}$	Significantly different
Post-test	Control	35	71.67	108.26	4.41	4.41 1.99		Significantly unlefent

Discussion

Both participated classes in this study followed the same learning stages of PjBL (Table 1). The difference between them is the pre-class activities in the flipped classroom of the experimental class (PjBL-FC). Through the pre-class activities, students benefited from the initial exposure to the material because it gave them prior knowledge before the next class (Capaldi, 2017). Mandating students to ask questions makes them pay more attention and effort to understand the concept and project. In the control group, all the activities in each PjBL syntax were carried out in class. Meanwhile, the experimental class activities for determining projects, designing, and scheduling were carried out in the outer class or at home. When students meet in the next class, they focus on project completion activities.

The second stage of the PjBL-FC is a classroom activity. This strategy makes the learning time more efficient for completing project determination, design, and schedule preparation in the experimental class. This is because students have been allowed to determine the project and prepare the materials and worksheets at home. Furthermore, they bring their prior knowledge and design drafts into the classroom to be discussed in groups according to the learning stages. Students discuss and present arguments related to the design and its completion. Rahayu et al., 2020) stated that the discussion process and interaction among students in the learning process caused an increase in motivation to learn, leading to higher achievement. Students in both classes completed the two projects through PjBL-FC (Tabel 1) or PjBL steps. The first project was to design and test various fruits in the wetlands to replace batteries, such as "kuit" limes, papayas, and starfruit. The second involved designing a simple electrolyte test kit based on the first project results to test various solutions. Students bring various solutions from the wetlands and those found daily, such as soap, sugar, table salt, and vinegar, to be tested.

An example of a project design is a simple electrolyte test equipment for testing various solutions, as presented in Figure 2.

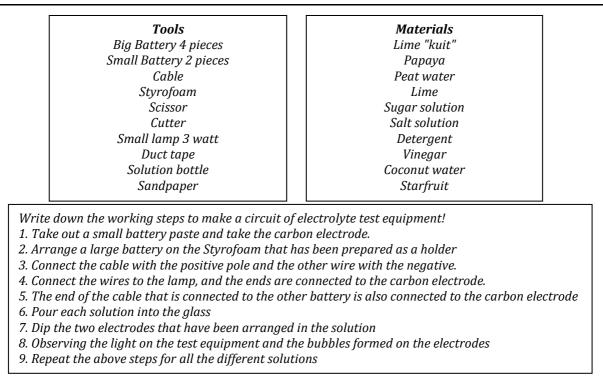


Figure 2. The Project Design for Making a Simple Electrolyte Test Device That Will Be Tested on Various Types of Solutions

The design and schedule that have been made are then carried out at the project completion stage (Figure 3).



Figure 3. The Project Completion

Table 1 shows the scientific literacy of the experimental class is better than the control class. The experimental class achieved SL scores in the very high category, while the control was in the high category with mean scores of 81.11 and 71.67, respectively. The scores showed a significant difference based on the unpaired t-test (Table 4). This finding aligns with previous studies but with a difference in the participating subjects. Despite being Senior High School subjects, implementing project-based learning-flipped classrooms for second-year engineering students increased their fundamental formative knowledge, enhanced problem-solving abilities, and produced better artefacts performance (design skills and creativity) compared to traditional PjBL (Chua & Islam, 2021). Another study with a contextual-flipped classroom approach on acid-base learning for 11th-grade high school students also achieved an SL competence of the very high category with an average score of 84.17 (Paristiowati et al., 2019). A PjBL model is a standard form of a contextual approach. Although the learning material of this study was different from those of Paristiowati et al. (2019), namely electrolyte-non-electrolyte solutions and acid-base, respectively, both are chemical science fields. Zhang et al. (2021) found that the flipped classroom had the best effect size for science than the arts and engineering fields.

The results of this study support previous studies that flipped classrooms made the learning process more effective and improved scientific literacy (Paristiowati et al., 2019; Susanti et al., 2020). Students achieved SL competence indicators

of explaining phenomena scientifically, evaluating and designing scientific inquiry, and interpreting data and evidence scientifically 72.49, 88.12, and 91.83, respectively (Paristiowati et al., 2019). The flipped classroom developed the students' broader literacy and gave them prior knowledge to be better prepared for learning and problem-solving tasks. Learning with this method made students enthusiastic and obtained good scientific literacy skills. Students also learn more with the approach than with ordinary learning. They may enjoy group work and discussions, interaction with peers, and feel more comfortable asking questions, presenting, or solving problems; hence, they become more independent and active (Monaghan-Geernaert, 2019). Flipped classroom effectively helped students in mastering the knowledge and increased their ability to independently solve problems (Enfield, 2013; Zhang et al., 2021).

Table 1 shows that using PjBL without flipped classrooms significantly increased scientific literacy from the low to the high category, with an *N-gain* score of 0.62 (moderate category). Although the *N-gain* score of the experimental class with the PjBL-FC was slightly higher, 0.74 or high category. However, PjBL independently improved scientific literacy through its stages. This model was designed to train students' ability to solve authentic problems in projects or practical solutions scientifically. Skills such as critical, creative, and logical thinking are applied to this problem (Brundiers & Wiek, 2013).

The success of the PjBL-FC in improving students' scientific literacy was also supported by the use of learning resources that were very familiar to students in their daily lives, namely the wetlands environment. According to Mahmudah and Sholahuddin (2016), this condition provided interesting, motivating, and meaningful learning. Meaningful learning occurs because students can connect their experiential knowledge with the new information they learn in the classroom. Therefore, the object or context closest to students helps facilitate the process. This meaningful approach results in deep learning (Sholahuddin, 2015) and improves the students' scientific literacy (Nofiana & Julianto, 2018).

Figure 1 shows that almost all scientific literacy indicators have reached the high to very high category except for the ability to propose a hypothesis. This ability is part of evaluating and designing scientific research skills (Table 1), which are commonly proven as low based on a previous study (Sholahuddin & Shadriyah, 2017). This finding has strengthened the previous study of Sholahuddin et al. (2021). However, it differs from the findings of Paristiowati et al. (2019) that the lowest SL achievement of students is an indicator related to the ability to explain scientific phenomena. The ability to explain scientific phenomena only requires students to understand and apply chemical concepts to explain everyday life events, such as the reaction rate of the ship hulls rusting and the phenomenon of the electrical conductivity of rivers or seawater. Meanwhile, proposing a hypothesis indicator requires analysing and relating concepts and variables to the given problem. This ability is a complex process skill that is difficult for most students to be mastered. The following is an example of a question given to measure the proposed hypothesis ability: *"Lime is extracted to test its electrical conductivity to illuminate an indicator lamp. The extracted solution is put into three different beakers of 10 mL each. The first beaker contains 10 mL of "kuit" lime solution, the second contains 10 mL of water (Figure 4). Based on the above statement, propose a correct hypothesis!"*

One of the students' correct answers was, "*The more water is added, the less the acidity and the smaller the electrical conductivity*". Meanwhile, the example of incorrect answers is "*Kuit*" *lime is used as a tool to test the electrical strength it produces against the light of a lamp*". Students who answered incorrectly showed that they needed help understanding the nature of the hypothesis. These skills need to be trained for proper understanding and are accustomed to thinking analytically and logically through chemistry or science learning.

The results showed that although the PjBL model independently facilitated strengthening students' scientific literacy, but the integration of flipped classrooms was proven to improve their achievement. This fact is due to the efficiency of the time used for learning. Students can take advantage of time outside the classroom to understand the relevant concepts and design the problems solving in projects. The time available in the class can be used to make discussions between students and or teachers regarding the project completion. Therefore, achieving scientific literacy learning outcomes using the PjBL-FC becomes more effective.

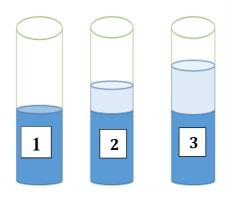


Figure 4. The Diluting Solution

Students also responded positively to implementing the PjBL-FC using wetlands environmental learning resources. This positive response is because the integrated model, approach, and learning resources facilitated their activeness and creativity. The learning stages also motivated them to explore new knowledge related to chemical materials. Enthusiasm and curiosity can be seen during learning and problem-solving activities in the form of projects. Students feel a more open learning atmosphere and a contextual environment different from previous chemistry learning. Previous studies also found that students were interested in and preferred learning using the flipped classroom approach. This learning made the process more enjoyable, interactive, and efficient. Besides, flipped classrooms increase motivation and allow students to learn in their way, specifically in understanding the concept being studied (Holzinger, 2016; Mahmudah & Sholahuddin, 2016).

Traditional learning may equally support content knowledge acquisition as a type of inquiry-based-flipped classroom learning such as PjBL-FC. However, PjBL-FC may cause more learning at higher concept application levels, general problem-solving, creative thinking, and collaboration (Love et al., 2015). Moreover, when supported by the surrounding environment as a learning resource, it provides meaningful learning; hence, knowledge, skills, and attitudes will be well constructed and have longer retention.

The learning content, source, and platform used to facilitate learning using the flipped classroom approach are unlimited. The sources include offline or online and simple media such as modules, videos, or interactive multimedia. Thus, the PjBL-FC can be a solution to overcome the learning problems experienced by students during the pandemic, make learning more effective and fun, provide wider self-actualization and make students more independent in learning (Purwadi et al., 2021). PjBL is an inquiry strategy designed for students with good self-directed learning. Therefore, applying the strategy to students of lower educational levels requires adaptation by reducing the problems' complexity and giving a step-by-step scaffolding (Ernawati et al., 2022) according to their needs and ability.

Conclusion

This study showed that students' scientific literacy in the class that applied the project-based learning flipped classroom (PjBL-FC) was better than those who applied the PjBL model. The difference between PjBL-FC and PjBL is the former's flipped classroom activities. The pre-class activities of PjBL-FC are conducted independently outside the classroom with teachers' guidance through relevant worksheets and videos. Meanwhile, in both participating classes, learning activities were conducted in the form of face-to-face. Students in the PjBL-FC and PjBL classes achieved literacy scores in the very high and high categories, respectively. The N-gain score showed their SL increased by high category in PjBL-FC and moderate in PjBL. All the indicators reached the high to the very high category, except for the ability to propose a hypothesis, which is still moderate. Based on these findings, it can be concluded that the PjBL model independently facilitates students' SL and meaningful learning. However, the integration of flipped classrooms (PjBL-FC) makes it better than only PjBL. This fact is related to the efficiency of time spent mastering concepts, designing, and completing projects outside and inside the classroom. Students have also experienced a motivating and meaningful learning process by using environmental learning resources close to students. Thus, combining a PjBL-flipped classroom with environmental learning resources around students can improve students' scientific literacy better than the PjBL strategy alone.

Recommendations

These findings contribute to the theory of Social Constructivism that students' ability to construct knowledge through project-based learning can be increased by combination with other strategies such as flipped classrooms. Practically, PjBL-FC can be effectively used by teachers to foster students' scientific literacy through science learning. However, this study has yet to explore the effectiveness of each learning tool, such as teaching materials, learning videos, and student worksheets used in the PjBL-FC strategy. In addition, face-to-face activities in this study were carried out through an

offline platform only. Future studies can qualitatively elaborate on the effectiveness of teaching materials, learning videos, and worksheets in achieving learning outcomes. Furthermore, it can elaborate on the effectiveness of the PjBL-flipped classroom strategy by using an online platform to train scientific literacy.

Limitations

This study used a limited sample, namely two classes in a school. However, the sample was considered a representative of Senior High School students in Banjarmasin City, South Kalimantan, Indonesia. Therefore, further dissemination and trials are needed by involving more schools to explore in-depth information on phenomena that occur in the learning process. These trials will support the conclusions about the effectiveness of combining the PjBL strategy with the flipped classroom in improving scientific literacy.

Acknowledgements

The authors are grateful to the Dean of the Faculty of Teacher Training and Education Universitas Lambung Mangkurat Banjarmasin and the Principal who permitted and facilitated us to conduct this study at the school.

Authorship Contribution Statement

Sholahuddin: Concept and design, data acquisition, statistical analysis, data analysis/interpretation, drafting manuscript, editing/reviewing, final approval. Anjuni: Data acquisition, statistical analysis, data analysis/interpretation. Leny: Critical revision of manuscript, editing/reviewing. Faikhamta: Critical revision of manuscript, editing/reviewing.

References

- Abeysekera, L., & Dawson, P. (2015). Motivation and cognitive load in the flipped classroom: Definition, rationale and a call for research. *Higher Education Research & Development*, *34*(1), 1-14. https://doi.org/10.1080/07294360.2014.934336
- Academy of Active Learning Arts and Sciences. (n.d.). *Updated definition of flipped learning*. Retrieved June 12, 2021, from <u>https://bit.ly/aalas flipplearning</u>
- Adeleke, O. B. (2019). Drivers of wetlands conversion in the tropical environment. *Journal of Wetlands Environmental Management*, 7(2), 84-94. <u>https://doi.org/10.20527/jwem.v7i2.204</u>
- Afriana, J., Permanasari, A., & Fitriani, A. (2016). Penerapan project-based learning terintegrasi STEM untuk meningkatkan literasi sains siswa ditinjau dari gender [Project-based learning integrated to STEM to enhance elementary schoolstudents' scientific literacy]. *Jurnal Pendidikan IPA Indonesia, 5*(2), 261-267. https://doi.org/10.21831/jipi.v2i2.8561
- Akçayır, G., & Akçayır, M. (2018). The flipped classroom: A review of its advantages and challenges. *Computers & Education*, *126*, 334-345. <u>https://doi.org/10.1016/j.compedu.2018.07.021</u>
- Al-Zahrani, A. M. (2015). From passive to active: The impact of the flipped classroom through social learning platforms on higher education students' creative thinking. *British Journal of Educational Technology*, *46*(6), 1133-1148. https://doi.org/10.1111/bjet.12353
- Ardianto, D., & Rubini, B. (2016). Literasi sains dan aktivitas siswa pada pembelajaran IPA terpadu [Science literacy and student activities in integrated science learning]. *Unnes Science Education Journal*, *5*(1), 1167-1174. https://bit.ly/3v4GSWF
- Arends, R. I. (2012). Learning to teach. Mc. Graw-Hill.
- Arikunto, S. (2015). *Prosedur penelitian: Suatu pendekatan praktik* [Research procedure: A practice approach]. Rineka Cipta.
- Brundiers, K., & Wiek, A. (2013). Do we teach what we preach? An international comparison of problem-and projectbased learning courses in sustainability. *Sustainability*, *5*(4), 1725-1746. <u>https://doi.org/10.3390/su5041725</u>
- Cabi, E. (2018). The impact of the flipped classroom model on students' academic achievement. *International Review of Research in Open and Distributed Learning*, *19*(3), 202-221. <u>https://doi.org/10.19173/irrodl.v19i3.3482</u>
- Capaldi, M. (2017). Including inquiry-based learning in a flipped class. *Primus*, *25*(8), 736-744. <u>https://doi.org/10.1080/10511970.2015.1031303</u>
- Chen, Y. L., Wang, Y., Kinshuk, K., & Chen, N.-S. (2014). Is FLIP enough? Or should we use the FLIPPED model instead? *Computers & Education*, *79*, 16–27. <u>https://doi.org/10.1016/j.compedu.2014.07.004</u>

- Cheng, L., Ritzhaupt, A. D., & Antonenko, P. (2019). Effects of the flipped classroom instructional strategy on students' learning outcomes: A meta-analysis. *Educational Technology Research and Development*, 67(4), 793-824. https://doi.org/10.1007/s11423-018-9633-7
- Chua, K. J., & Islam, M. R. (2021). The hybrid project-based learning-flipped classroom: A design project module redesigned to foster learning and engagement. *International Journal of Mechanical Engineering Education*, 49(4), 289-315. <u>https://doi.org/10.1177/0306419019838335</u>
- Cörvers, R., Wiek, A., Kraker, J. D., Lang, D. J., & Martens, P. (2016). Problem-based and project-based learning for sustainable development. In H. Heinrichs, P. Martens, G. Michelsen & A. Wiek (Eds.), *Sustainability science* (pp. 349-358). Springer. <u>https://doi.org/10.1007/978-94-017-7242-6_29</u>
- Dani, D. (2009). Scientific literacy and purposes for teaching science: A case study of Lebanese private school teachers. *International Journal of Environmental and Science Education*, 4(3), 289-299. http://www.ijese.net/makale/1390.html
- Enfield, J. (2013). Looking at the impact of the flipped classroom model of instruction on undergraduate multimedia students at CSUN. *Techtrends*, *57*(6), 14-27. <u>https://doi.org/10.1007/s11528-013-0698-1</u>
- Ernawati, M. D. W., Sudarmin, Asrial, Damris, M., Nevriansyah, E., Fitriani, R., & Putri, W. A. (2022). How scaffolding integrated with problem-based learning can improve creative thinking in chemistry? *European Journal of Educational Research*, *11*(3), 1349-1361. <u>https://doi.org/10.12973/eu-jer.11.3.1349</u>
- Fraenkel, J., Wallen, N., & Hyun, H. H. (2012). How to design and evaluate research in education (8th ed.). McGraw Hill.
- Gillette, C., Rudolph, M., Kimble, C., Rockich-Winston, N., Smith, L., & Broedel-Zaugg, K. (2018). A meta-analysis of outcomes comparing flipped classroom and lecture. *American Journal of Pharmaceutical Education*, *82*(5), 433-440. <u>https://doi.org/10.5688/ajpe6898</u>
- Goedhart, N. S., Blignaut-van Westrhenen, N., Moser, C., & Zweekhorst, M. B. M. (2019). The flipped classroom: supporting a diverse group of students in their learning. *Learning Environments Research*, *22*(2), 297-310. https://doi.org/10.1007/s10984-019-09281-2
- Hadi, W. P., Munawaroh, F., Rosidi, I., & Wardani, W. K. (2020). Penerapan model pembelajaran discovery learning berpendekatan etnosains untuk mengetahui profil literasi sains siswa SMP [Application of discovery learning model with ethnoscience approach to determine the scientific literacy profile of junior high school students]. *Jurnal IPA dan Pembelajaran IPA*, 4(2), 178-192. <u>https://doi.org/10.24815/jipi.v4i2.15771</u>
- Hake, R. R. (2002, August 7-8). *Relationship of individual student normalised learning gains in mechanics with gender, high-school physics, and pre-test scores on mathematics and spatial visualisation.* [Paper presentation]. Physics Education Research Conference. Boise, Idaho, United States of America.
- Holzinger, A. C. (2016). *The flipped classroom models for teaching vectors* [Unpublished master's thesis]. Johannes Kepler University Linz.
- Jdaitawi, M. (2019). The effect of flipped classroom strategy on students learning outcomes. *International Journal of Instruction*, *12*(3), 665-680. <u>https://doi.org/10.29333/iji.2019.12340a</u>
- Knutas, A., Herala, A., Vanhala, E., & Inkonen, J. (2016). The flipped classroom method: Lessons learned from flipping two programming courses. In B. Rachev, & A. Smrikarov (Eds.), *Proceedings of the 17th international Conference on Computer Systems and Technologies 2016* (pp. 1-8). Association for Computing Machinery. <u>https://doi.org/10.1145/2983468.2983524</u>
- Kokotsaki, D., Menzies, V., & Wiggins, A. (2016). Project-based learning: A review of the literature. *Improving Schools*, 19(3), 267-277. <u>https://doi.org/10.1177/1365480216659733</u>
- Kristyowati, R., & Purwanto, A. (2019). Pembelajaran literasi sains melalui pemanfaatan lingkungan [Learning scientific literacy through the use of the environment]. *Scholaria: Jurnal Pendidikan dan Kebudayaan*, 9(2), 183-191. https://doi.org/10.24246/j.js.2019.v9.i2.p183-191
- Love, B., Hodge, A., Corritore, C., & Ernst, D. C. (2015). Inquiry-based learning and the flipped classroom model. *Primus*, 25(8), 745-762. <u>https://doi.org/10.1080/10511970.2015.1046005</u>
- Mahmudah, U., & Sholahuddin, A. (2016). Pemanfaatan sumber belajar berbasis lingkungan pada pembelajaran larutan elektrolit dan non elektrolit menggunakan model inkuiri terbimbing untuk meningkatkan motivasi, pemahaman konsep, dan keterampilan proses sains siswa [Utilization of environmental-based learning resources in learning electrolyte and non-electrolyte solutions using guided inquiry models to improve students' motivation, concept understanding, and science process skills]. *Quantum: Jurnal Inovasi Pendidikan Sains*, 7(1), 46-54. http://doi.org/10.20527/quantum.v7i1.3540

- Merta, I. W., Artayasa, I. P., Kusniyati, Lestari, N., & Setiadi, D. (2020). The profile of science literacy and instruction models can increase science literacy capability. *Pijar MIPA*, 15(3), 223-228. <u>https://doi.org/10.29303/jpm.v15i3.1889</u>
- Monaghan-Geernaert, P. (2019). Flipping the classroom to teach the evaluation of research articles and the development of scientific literacy. *Journal of Instructional Research*, 8(1), 62-70. https://doi.org/10.9743/JIR.2019.1.6
- Mosier, G. G., Bradley-Levine, J., & Perkins, T. (2016). Students' perceptions of project-based learning within the New Tech school model. *International Journal of Educational Reform, 25*(1), 2-15. https://doi.org/10.1177/105678791602500101
- Mutakinati, L., Anwari, I., & Kumano, Y. (2018). Analysis of students' critical thinking skills in middle school through STEM education project-based learning. *Jurnal Pendidikan IPA Indonesia*, 7(1), 54-65. https://doi.org/10.15294/jpii.v7i1.10495
- Nair, G. G., Hellsten, L. A. M., & Stamler, L. L. (2017). Accumulation of content validation evidence for the critical thinking self-assessment scale. *Journal of Nursing Measurement*, 25(1), 156-170. <u>https://doi.org/10.1891/1061-3749.25.1.156</u>
- Nofiana, M., & Julianto, T. (2018). Upaya peningkatan literasi ilmiah peserta didik melalui pembelajaran berbasis keunggulan local [Efforts to increase students' scientific literacy through learning based on local excellences]. *Biosfer*, *9*(1), 24-35. <u>https://doi.org/10.24042/biosf.v9i1.2876</u>
- Olakanmi, E. E. (2016). The effects of a flipped classroom model of instruction on students' performance and attitudes towards chemistry. *Journal of Science Education and Technology*, *26*(1), 127-137. https://doi.org/10.1007/s10956-016-9657-x
- Organisation for Economic Cooperation and Development. (2015). *PISA: Results in focus OECD 2015*. <u>https://bit.ly/oecd pisa 2015</u>
- Organisation for Economic Cooperation and Development. (2019). PISA for development assessment and analytical framework: Reading, mathematics, and science preliminary version. <u>https://bit.ly/3tDa7ze</u>
- Paristiowati, M., Hadinugrahaningsih, T., Purwanto, A., & Karyadi, P. A. (2019). Analysis of students' scientific literacy in contextual-flipped classroom learning on the acid-base topic. In S. Handayani, E. Rohaeti, Suwardi, & C. Kusumawardhani (Eds.), *International conference* of *chemistry 2018* (pp. 1-6). IOP Publishing Ltd. https://doi.org/10.1088/1742-6596/1156/1/012026
- Prasetya, C., Gani, A., & Sulastri, S. (2019). Pengembangan lembar kerja peserta didik berbasis inkuiri terbimbing pada materi hidrolisis garam untuk meningkatkan literasi sains [Development of students' guided inquiry-based worksheets on salt hydrolysis to improve scientific literacy]. *Jurnal Pendidikan Sains Indonesia*, 7(1), 34-41. https://doi.org/10.24815/jpsi.v7i1.13556
- Purwadi, S., Wahyudi, A., Supriyanto, A., Muyana, S., Rohmadheny, P. S., Ariyanto, R. D., & Kurniawan, S. J. (2021). Student perceptions of online learning during the COVID-19 pandemic in Indonesia: A study of phenomenology. *European Journal of Educational Research*, *10*(3), 1515-1528. <u>https://doi.org/10.12973/eu-jer.10.3.1515</u>
- Rahayu, S. (2017). Promoting the 21st century scientific literacy skills through innovative chemistry instruction. *AIP Conference Proceedings*, 1911, Article 020025. <u>https://doi.org/10.1063/1.5016018</u>
- Rahayu, S., Bambut, K. E. N., & Fajaroh, F. (2020). Do different discussion activities in developing scientific argumentation affect students' motivation in chemistry? *Jurnal Cakrawala Pendidikan*, *39*(3), 679-693. https://doi.org/10.21831/cp.v39i3.32228
- Rosana, D., Widodo, E., Setyaningsih, W., & Styawarno, D. (2020). Developing assessment instruments of PISA model to measure students' problem-solving skills and scientific literacy in junior high schools. *Jurnal Pendidikan Sains Indonesia*, 8(2), 292-305. <u>http://doi.org/10.24815/jpsi.v8i2.17468</u>
- Sholahuddin, A. (2015). In-depth learning by exploring the local science issues through @unesa-gain strategy. In E. W. Abbas, S. Kamal, Syaharuddin, & Y. Irhasyuarna (Eds.), *The Proceeding of International Seminar on Ethno Pedagogy* (pp. 107-116). Wahana Jaya Abadi.
- Sholahuddin, A., Hayati, N., Iriani, R., Saadi, P., & Susilowati, E. (2021). Project-based learning on ethnoscience setting to improve students' scientific literacy. *AIP Conference Proceedings, 2330,* Article 020051. https://doi.org/10.1063/5.0043571
- Sholahuddin, A., & Shadriyah, Y. (2017). Analysis of students' process skills and chemistry learning outcomes. In C. F. Pasani, A. Winarti, M. Wati, & F. Mu'in (Eds.), *Proceedings of the 5th SEA-DR (South East Asia Development*

Research) International Conference 2017 (SEADRIC 2017) (pp. 374-370). Atlantis Press. https://doi.org/10.2991/seadric-17.2017.79

- Strelan, P., Osborn, A., & Palmer, E. (2020). The flipped classroom: A meta-analysis of effects on student performance across disciplines and education levels. *Educational Research Review*, 30, Article 100314. <u>https://doi.org/10.1016/j.edurev.2020.100314</u>
- Sukowati, D., Rusilowati, A., & Sugianto. (2017). Analisis kemampuan literasi dan metakognitif peserta didik. [Analysis of students' science literacy and metacognitive skills]. *Physics Communication*, 1(1), 16-22.
- Susanti, W., Supena, A., & Cahyana, U. (2020). Effect of flipped classroom models and creative thinking of science literation students. *Journal of Non-formal Education*, 6(1), 51-60. <u>https://doi.org/10.15294/jne.v6i1.21616</u>
- Tseng, K. H., Chang, C. C., Lou, S. J., & Chen, W. P. (2013). Attitudes towards science, technology, engineering, and mathematics (STEM) in a project-based learning environment. *International Journal of Technology and Design Education*, 23(1), 87-102. <u>https://doi.org/10.1007/s10798-011-9160-x</u>
- Wei, X., Cheng, I. L., Chen, N. S., Yang, X., Liu, Y., Dong, Y., & Zhai, X. (2020). Effect of the flipped classroom on the mathematics performance of middle school students. *Educational Technology Research and Development*, 68(3), 1461–1484. <u>https://doi.org/10.1007/s11423-020-09752-x</u>
- Wetlands International. (n.d.). Wetlands. Retrieved January 14, 2021, from https://www.wetlands.org/wetlands/
- Yacoubian, H. A. (2018). Scientific literacy for democratic decision-making. *International Journal of Science Education*, 40(3), 308-327. <u>https://doi.org/10.1080/09500693.2017.1420266</u>
- Yusof, H., Noor, M. A. M., Mansor, M., & Yunus, J. (2019). Knowledge, skills, and attitudes of Malaysian students on global citizenship education. *Jurnal Cakrawala Pendidikan*, *38*(3), 426-437. <u>https://doi.org/10.21831/cp.v38i3.26304</u>
- Zainuddin, Z. (2017). First-year college students' experiences in the EFL flipped classroom: A case study in Indonesia. *International Journal of Instruction, 10*(1), 133-150. <u>https://doi.org/10.12973/iji.2017.1019a</u>
- Zhang, Q., Cheung, E. S. T., & Cheung, C. S. T. (2021). The impact of the flipped classroom on college student's academic performance: A meta-analysis based on 20 experimental studies. *Science Insights Education Frontiers*, 8(2), 1059-1080. <u>https://doi.org/10.15354/sief.21.re019</u>