Research Article https://doi.org/10.12973/eu-jer.13.2.541



# **European Journal of Educational Research**

Volume 13, Issue 2, 541 - 556.

ISSN: 2165-8714 http://www.eu-jer.com/

# A Psychometric Validation of the Sociomathematical Norm Scale for Senior High School Students in Mathematics Learning

Samsul Maarif\* Universitas Muhammadiyah

Prof. Dr. HAMKA, INDONESIA

Joko Soebagyo

Universitas Muhammadiyah Prof. Dr. HAMKA, INDONESIA

Trisna Roy Pradipta Universitas Muhammadiyah Prof. Dr. HAMKA, INDONESIA

Sri Adi Widodo Universitas Sarjanawiyata Tamansiswa, INDONESIA

Received: June 26, 2023 • Revised: August 24, 2023 • Accepted: Septembe 14, 2023

**Abstract:** Students in mathematics classes do not understand the importance of sociomathematical norms in learning mathematics. This causes sociomathematical norms not to be teachers' focus when learning mathematics. Besides, there is no standardized instrument for assessing this norm, so developing this instrument is necessary to measure socio-mathematical norms in learning mathematics. This study aims to create and verify the psychometric validity of the sociomathematical norm scale. This research used a survey method with 505 senior high school students from Jakarta and West Java as respondents. The results showed that 25 items had convergent validity, with a loading factor value of > 0.700, meaning they could be declared valid. Concurrent validity indicates that each sociomathematical norms indicator is valid as a whole. Discriminant validity shows that the average variance extracted value on the diagonal is higher than the other values, so each item is declared valid. It was concluded that each item of the sociomathematical norms instrument has accuracy in its measurement function. The reliability test shows that each sociomathematical norms item is declared reliable. The reliability value of the sociomathematical norm item is .99, and the person's reliability is .86. Thus, the instruments developed can measure sociomathematical norms in learning mathematics.

**Keywords:** Developments scale, learning mathematics; psychometric validation, RASCH model, sociomathematical norms.

To cite this article: Maarif, S., Soebagyo, J., Pradipta, T. R., & Widodo, S. A. (2024). A psychometric validation of the sociomathematical norm scale for senior high school students in mathematics learning. European Journal of Educational Research, 13(2), 541-556. https://doi.org/10.12973/eu-jer.13.2.541

### Introduction

Learning mathematics is an activity that involves not only the process of thinking individually but also a collective action in social interaction (Dickes et al., 2020; Güven & Dede, 2017; McClain & Cobb, 2001; Yackel & Rasmussen, 2003). Social interaction in teaching and learning mathematics determines cognitive development through a group communication process that goes hand in hand (Widodo et al., 2019, 2023). Therefore, it is necessary to develop an in-depth study of the importance of social interaction norms in mathematics learning, known as sociomathematical norms (Maarif et al., 2022; Yackel & Cobb, 1996). Sociomathematical norms are normative understandings in the learning process of differences and the effectiveness of mathematical thinking to build mathematical knowledge (Denton, 2017; Lim et al., 2023). Other researchers reveal that sociomathematical norms are an attitude to explaining different answers to students' math problems (Code et al., 2016; Kang & Kim, 2016; Savuran & Akkoç, 2023). Sociomathematical norms will appear when there are differences in perceptions, ways, mindsets, arguments, expectations, and obligations that are in discussion. However, they can be neutralized through negotiations to share (Ozdemir Baki & Kilicoglu, 2023). This sharing process makes students effective in understanding math problems so that each student can take information from one another. The practical discussion will find a middle point in the differences in perceptions to understand a mathematical problem. Accuracy, efficiency, and motivation in solving mathematical problems can occur in learning (Arroyo et al., 2014).

In connection with the opinions of these experts, the sociomathematics norm is an activity that involves not only individual thought processes but also social interaction in the mathematics class. This norm implies the need for negotiation between students and exchanges with teachers. If there are differences in math answers and differences in mathematical explanations, they need an agreement so that the math problems faced by students are relatively easy to solve. Sociomathematical norms in learning mathematics are an essential part to be developed to discipline students in complying with the rules of the learning interaction process by respecting each other's opinions (Biza et al., 2015; Kang & Kim, 2016; Stephan, 2020; Widodo et al., 2020). Furthermore, sociomathematical norms can train cooperation between

Samsul Maarif, Universitas Muhammadiyah Prof. Dr. HAMKA, Jakarta, Indonesia. 🖂 samsul\_maarif@uhamka.ac.id



Corresponding author:

students in solving mathematical problems through sharing ideas (Fukawa-Connelly, 2012). In addition, with strong sociomathematical norms, students can explain, justify, and argue for solutions obtained in solving math problems (Francisco, 2013).

Sociomathematical norms result from forming self-confidence, attitude values, and individual arguments related to mathematics as a learning activity process (Apsari et al., 2020; Putri et al., 2015; Yun & Kim, 2015). In addition, sociomathematical norms can be developed through various mathematics learning activities that are interactive between individuals by emphasizing active collaboration (Levenson et al., 2009; Morrison et al., 2021).

Sociomathematical norms are mathematical activities in learning that is characterized by experience of mathematics, explanation of the mathematics, mathematical difference, mathematical communication, mathematical effectiveness, and mathematical insight (Heyd-Metzuyanim, 2015; Ningsih & Maarif, 2021; Widodo et al., 2020; Zembat & Yasa, 2015). In the process of learning mathematics, activity experience is needed. The intended mathematics experience is students' experience in understanding written mathematical ideas, which can then be explained systematically (Kang & Kim, 2016). Knowledge of mathematics can train students to construct beliefs about the arguments expressed when solving mathematical problems (Thompson, 2013; Zhou et al., 2021). Explaining the material being studied in mathematics learning activities is very much needed. That is necessary for developing sociomathematical norms, namely the explanation of mathematics (Matranga & Silverman, 2022). Description of mathematics is urgently required when learning activities are taking place to foster students' confidence in their understanding of the mathematical concepts they are learning (Maarif et al., 2020). Explanation of mathematics can provide inferences about descriptions of mathematical operations and provide a valid way of specifying a mathematical sentence needed in compiling ideas to a conclusion (Baker, 2009; Wylie & Chi, 2014).

There are often differences in thinking between students in learning mathematics. To bridge these differences in thinking, a method is needed to find common ground between the ideas expressed. Sociomathematical norms allow students to learn how to deal with differences in thinking in mathematical problems (Lim et al., 2023). We can view mathematical differences as a positive side for developing students' thinking so that the analysis of mathematical problems becomes more profound and comprehensive (Fukawa-Connelly, 2012). Mathematical differences can be analyzed by examining the similarities and differences in ideas from several alternative solutions, which are then compared to find the best solution (Zembat & Yasa, 2015).

Sociomathematical norms can be seen in how students develop mathematical communication of mathematical concepts both orally and in writing (Gearing & Hart, 2019; Kang & Kim, 2016). In learning mathematics, mathematical communication can be seen in how students express mathematical ideas, represent mathematical problems in images, discuss concepts coherently, and understand ideas in a language that is easy to understand (Lomibao et al., 2016). In addition, mathematical communication is also intended to see student explanations in acting to validate procedures or steps for solving mathematics systematically, both orally and in writing (Brendefur & Frykholm, 2000).

In learning mathematics, effective action is needed to understand and solve the mathematical problems being studied. For this reason, one of the values developed in the sociomathematical norm includes mathematical effectiveness (Ningsih & Maarif, 2021). The value of mathematics effectiveness will lead students to determine practical actions from several alternative solutions in solving a mathematical problem (Svensson & Wester, 2022). In previous research conducted by Ningsih and Maarif (2021) with class VII-A students at SMP 113 Jakarta learning mathematics in class, it was found that sociomathematical norms affect the learning outcomes of students learning mathematics. Students with high sociomathematical norms have good learning outcomes; if students have low sociomathematical norms, students also have expected learning outcomes. These results align with research conducted by Rahmah and Khusna (2023), which found a positive relationship between the ability to solve problems and the sociomathematical norms possessed by students. In other words, students with high problem-solving abilities have high sociomathematical norms, and students with low problem-solving abilities have standard sociomathematical norms.

When students encounter learning obstacles, practical steps are needed to solve problems with the right ideas (Maarif et al., 2019). This requires students to have the ability to think creatively in solving problems. The level of creativity students possess causes the arguments presented by students to vary, thus requiring negotiation so that the differences in opinions get a way out or a solution (Widodo et al., 2020). Although the results of this study are different from research conducted by Saskiya and Khusna (2023), which states that every individual who has high mathematical creative thinking abilities has high sociomathematical norms, every individual who has moderate mathematical creative thinking abilities also has sociomathematical norms. Students with low mathematical creative thinking abilities have soft aspects of sociomathematic norms.

Several different studies have focused on research on sociomathematical norms and how they are implemented in classroom learning by teachers and students (McClain & Cobb, 2001; Sánchez & García, 2014), identification of the elements forming sociomathematical norms (Maarif et al., 2022), observation of sociomathematical norm indicators (Widodo et al., 2020), and the relationship between sociomathematical norms on mathematical ability (Ningsih & Maarif, 2021; Rahmah & Khusna, 2023; Saskiya & Khusna, 2023). McClain and Cobb (2001), in their research to understand how mathematics teachers can proactively support their students' mathematics learning by documenting the role of a first-

grade teacher in guiding the development of sociomathematical norms in their classrooms, found that it is essential for teachers to drive the emergence of social norms proactively—sociomathematical norms when teaching mathematics for understanding so that learning mathematics becomes more effective. Sánchez and Garcia (2014), who investigated whether or not there was a relationship between sociomathematical norms and mathematics at different academic levels, showed that sometimes there are cognitive conflicts when students work in small groups, the impact of which can lead to an incomplete understanding of mathematical concepts, for that conflict This cognitive function must be completed by students in their groups so that knowledge of concepts becomes better and learning mathematics becomes more effective. Both of these studies have used the sociomathematical norm instrument, but the level of validity of the instrument used has not been reported.

The results of research conducted by Ningsih and Maarif (2021), Rahmah and Khusna (2023), and Saskiya and Khusna (2023) have used instruments on sociomathematical norms to study sociomathematical norms based on their mathematical abilities such as critical and creative thinking skills. The instruments used in these three studies have used indicators of sociomathematical norms. Still, only the level of validity of these instruments has not been measured because they only use expert judgment in measuring the sociomathematical norms used. In contrast, the research conducted by Widodo et al. (2020) used a sociomathematical norm instrument which was developed from 4 aspects, namely (1) the experience of mathematics, (2) the explanation of the mathematics, (3) mathematical differences, (4) mathematical communication the indicators developed were analyzed using confirmatory analysis, and it was concluded that the four indicators are valid and fit

The researchers have provided some information that the importance of sociomathematical norms in learning mathematics needs to be developed in all elements (Güven & Dede, 2017; Stephan, 2020), as well as the hierarchical viewpoint related to research on sociomathematical norms. One crucial element to create is an instrument in the form of a questionnaire to measure sociomathematical norms in learning mathematics. An instrument used for research should be validated and standardized (Martin et al., 2022; Mohajan, 2017). as was done by Widodo et al. (2020), who developed an observation sheet to measure sociomathematical norms. However, research on developing sociomathematical norm questionnaires to obtain standardized and measurable questionnaire instruments has never been carried out. So, this study focused on creating an instrument as a standardized and quantifiable sociomathematics norm questionnaire. This is what distinguishes current research from research that several researchers have carried out, e.g., McClain and Cobb (2001), Sánchez and García (2014), Maarif et al. (2022), Ningsih and Maarif (2021), Rahmah and Khusna (2023), dan Saskiya and Khusna (2023).

In addition, the difference between this study and the research conducted by Widodo et al. (2020) lies in (1) the type of instrument being developed, which in the current research uses a questionnaire, while previous research is in the form of observation sheets, (2) the indicators used to develop sociomathematical norms, in the current research include elements of mathematical experience (MEx), explanation of mathematics (MMEp), the mathematical difference (MD), mathematical communication (MC), mathematical effectiveness (MEf), and mathematical insight (MI) (Kang & Kim, 2016; Yackel & Cobb, 1996). At the same time, previous research included elements of (1) the experience of mathematics, (2) the explanation of mathematics, (3) mathematical differences, and (4) mathematical communication. The last difference lies in the analysis used to test the development of the instrument. The current study used SmartPLS 4 and RASCH, whereas previous studies used Confirmatory Factor Analysis with LISRELL. For this reason, this study aimed to establish and verify the psychometric validity of the sociomathematics norm scale. This instrument can be used to strengthen the process of student competency in determining norms in learning mathematics. In addition, the instrument can be used as a reference for further research on developing sociomathematical norms in mathematics learning.

# Methodology

#### Research Design

This research develops an instrument of sociomathematical norm adapted from the aspects produced by Kang and Kim (2016), Widodo et al. (2020), and Yackel and Cobb (1996), including parts of MEx, MEp, MD, MC, MEf, and MI. The items developed were derived from these six (6) aspects. Before testing the validity and reliability using the survey method of senior high school students, the instrument was first translated in forward and back translation (English to Indonesian, then Indonesian to English) by linguists' expert and native speakers. This was done because the subjects used as trials used Indonesian as their mother language.

# Participant and Data Collection

Participants in this study were senior high school students who voluntarily filled out the sociomathematical norm questionnaire. The questionnaire instrument was distributed via Google form, complete with a consent letter to participate as a respondent. This research involved 505 high school students spread across the provinces of DKI Jakarta (80.4%) and West Java (19.4%). This follows the minimum sampling requirement to validate the instrument with at least 150 to 200 respondents (Kim, 2023). Data was collected using a survey of 505 respondents who voluntarily filled out a questionnaire using the Google form platform from 20 December 2022 to 20 January 2023. All study participants were divided by gender and school level, which included grades X and XI, as shown in Table 1.

Respondent		Frequency	Percent (%)
	Male	259	51.3
Gender	Female	246	48.7
	Total	505	100
	DKI Jakarta	406	80.4
Province	_West Java	99	19.6
	Total	505	100
	10th	350	69.3
Crada	11th Science	85	16.8
Grade	11th Social Science	70	13.9
	Total	505	100

Table 1. Participant Demographics

#### Instrument

The sociomathematical norm instrument was developed and adapted by Kang and Kim (2016), Widodo et al. (2020), and Yackel and Cobb (1996). The steps for adjusting the sociomathematics norm instrument consist of five (5) stages. First, First, synthesize the indicators of sociomathematical norms reported by the three research teams. This stage is carried out to define the variables owned by sociomathematical norms. Second, it describes the variables the researchers agreed upon in more detailed indicators. Third, arrange items corresponding to the agreed variables to obtain a prototype instrument of sociomathematics norms. Fourth, try out sociomathematical norms instruments. Fifth, Analyzing the validity and reliability. From the analysis and synthesis results derived from the study report by Kang and Kim (2016), Widodo et al. (2020), and Yackel and Cobb (1996) obtained six (6) indicators or variables related to sociomathematical norms, which include indicator: MEx, MEp, MD, MC, MEf, and MI. MEx is defined as students being able to contribute to careful discussion activities in learning mathematics. MEp means that students can understand and explain ideas systematically in problem-solving.

Furthermore, MD can be interpreted as students being able to compare the similarities and differences of several alternative problem-solving solutions to get the best solution. The next indicator is MC, which defines students' ability to understand and express a statement using straightforward language. MEf can be interpreted as constructing the most effective alternative solutions and explaining them in plain language. The latter MI broadly refers to various sources of information and interaction in discussing mathematical problems.

The questionnaire consists of 28 items that refer to 6 predetermined indicators: MEx, MEp, MD, MC, MEf, and MI. Each item has four answer choices using a Likert scale. Items on an instrument of sociomathematical norms were developed by referring to the operational definitions of variables (indicators) set. Furthermore, the item items are validated by experts with academic positions as associate professors and doctoral degrees covering grammar, vocabulary, and content validity of the specified indicators and some input from experts as material for consideration for revising the developed instrument. The distribution of items based on each hand can be seen in Table 2.

Indicators	Statement Item Numbers	Statement Item Codes	Sum of Items
Mathematical Experience (MEx)	1,2,3,4,5,6	MEx1, MEx2, MEx3, MEx4,	6
Mathematical Experience (MEX)	1,2,3,4,3,0	MEx5, MEx6	
Mathematical Explanation (MEp)	7,8,9,10	MEp1, MEp2, MEp, MEp3, MEp4	4
Mathematical Difference (MD)	11,12,13,14	MD1, MD2, MD3, MD4	4
Mathematical Communication (MC)	15,16,17,18,19,20	MC1, MC2, MC3, MC4, MC5, MC6	6
Mathematics Effectiveness (MEf)	21,22,23,24	MEf1, MEf2, MEf3, MEf4	4
Mathematical Insight (MI)	25,26,27,28	MI1, MI2, MI3, MI4	4

Table 2. Indicators and Coding (Total Items=28)

# Statistical Data Analysis

Statistical data analysis was performed using IBM SPSS Statistics 25, WINSTEPS Version 5.1.4.0, AMOS 22.0, and SmartPLS 4 software. Descriptive statistical analysis was performed to see an overview of the data's characteristics, including percentage, average and standard deviation. To analyze construct validity, convergent validity, discriminant, and concurrent validity. Furthermore, to test the reliability of sociomathematical norm instruments, RASH analysis, confirmatory factor analysis, and consistent internal analysis were used.

RASCH model analysis was performed using WINSTEPS Version 5.1.4.0 software. Much analysis of the RASCH model was carried out to analyze the construct validity of a questionnaire (Tabatabaee-Yazdi et al., 2018). An instrument is said to be valid if the research data that has been collected follows the model with constructs based on the covariance between items and the causes of item responses (Atmoko et al., 2022; Kim, 2023). RASCH model analysis was conducted on sociomathematical norm instruments to determine RASCH model analysis, construct validity, item difficulty parameters, separator index, and reliability index. Calculation of the mean square value (MNSQ) is performed to show the suitability of the model fit and determine an item according to the assumption of unidimensionality. Suppose the average infit MNSQ value is between 0.5 and 2.0 (Kandel et al., 2020; Matheny & Clanton, 2020; Muslihin et al., 2022), and the point-measure correlation value is more than .40 (Ghazali et al., 2019; Khamis et al., 2014; Kim, 2023). The instrument was considered a model assessed at the appropriate level and productive for measuring rating scales (Fan et al., 2022; Kim, 2023; Muniandy et al., 2023; Muslihin et al., 2022). To indicate the instrument item difficulty parameter, it can be shown that a higher logit value is interpreted as having an item difficulty level, and a low logic value indicates it is easier. The item response curve verifies the goodness of fit value of the category response with a Likert scale of 4. If the SI value is more than 2.0, then the unidimensionality of the item is appropriate, and RI is more than equal to 0.80, indicating internal scale consistency (Kim, 2023).

Confirmatory factor analysis was performed using IBM SPSS Statistics 25 and AMOS 22.0 software. Confirmatory factor analysis was carried out by constructing the equation model structure. Model fit was analyzed according to the criteria if  $\chi^2/df \le 3.0$ , comparative fit index (CFI)  $\ge 0.90$ , Tucker-Lewis's index (TLI)  $\ge 0.90$ , incremental fit index (IFI)  $\ge 0.90$ , adjusted fit index (AGFI)  $\geq 0.80$ , and the root mean square error of approximation (RMSEA)  $\leq 0.08$  criteria are met, the model is considered suitable (Widodo et al., 2020).

Convergent validity analyses were conducted using SartPLS 4 software with criteria if the loading factor values of > 0.7 (Cheah et al., 2018; Purnomo et al., 2020; Webb et al., 2017; Wigert, 2013). Concurrent validity was carried out using SmartPLS with the Average Variance Extracted (AVE) criterion value > 0.5 (Cheah et al., 2018; Hermanda et al., 2019; Wong, 2013). Furthermore, the discriminant validity test is carried out by looking at the Fornell & Larcker Criterion value by assessing the Average Variance Extracted (AVE) value on the diagonal with higher values below (Ab Hamid et al., 2017; Karakus et al., 2021; Purwanto et al., 2021).

Analysis of the reliability of the sociomathematical norm instrument items was carried out using SmartPLS 4 software. To see the level of reliability, it was carried out using the RASCH model analysis, Reliability testing is carried out by looking at Cronbach's Alpha and Composite Reliability values with the criteria if the Cronbach's Alpha values are > 0.7 and Composite Reliability > 0.7, then the instrument items are said to be reliable (Kaur et al., 2012).

#### **Results**

# Construct Validity Base on Rasch Model

The results of the analysis of the RASCH model of the sociomathematical norm instrument involving 505 respondents are shown in Table 3.

Table 3. Item Difficulty Measures and Statistical Fit Sociomathematical Norms Applied in the RASCH Model Analysis

Items Number	Items Statement	Items Code	Measure	Infit MNSQ	Outfit MNSQ	PT-Measure Corr.
1	I paid attention to the teacher while explaining the material	MEx1	-1.54	0.74	0.73	.51
2	I can show enthusiasm when learning mathematics with an active attitude during learning	MEx2	-0.45	0.79	0.78	.57
3	I can solve math problems correctly while learning	MEx3	0.25	0.86	0.86	.59
4	I never paid attention to the teacher while explaining the material	MEx4	-1.03	1.46	1.46	.35
5	I am passive and do not show enthusiasm during learning	MEx5	0.08	1.36	1.39	.47
6	I could not solve math problems correctly during the lesson	MEx6	0.64	0.99	1.02	.60
7	I can understand ideas/arguments from solutions given by teachers of math problems	MEp1	-0.48	0.72	0.70	.58
8	I accept ideas/arguments expressed by other students	MEp2	-0.98	0.71	0.71	.45

Table 3. Continued

Items Number	Items Statement	Items Code	Measure	Infit MNSQ	Outfit MNSQ	PT-Measure Corr.
9	I have no difficulty expressing ideas/arguments to solve mathematical problems in a structured way	МЕр3	0.71	0.76	0.77	.57
10	I have difficulty understanding the ideas/arguments given by the teacher or other students in solving math problems	MEp4	0.91	0.93	0.95	.55
11	I work on every problem given by the teacher using the solution myself	MD1	0.40	0.93	0.94	.44
12	I am happy when there are differences of opinion conveyed by other students in the class	MD2	-0.55	0.95	0.97	.58
13	I am unable to accept the diversity of ideas/arguments from other students	MD3	-0.39	1.04	1.03	.41
14	I am waiting for solutions from other students in working on the questions given by the teacher	MD4	1.16	1.09	1.13	.48
15	I can understand the material presented by the teacher with one explanation	MC1	0.87	1.10	1.14	.47
16	When the teacher asks me a question, I can respond or answer with the right answer	MC2	0.61	0.78	0.79	.58
17	I ask questions when I don't understand the material presented by the teacher	MC3	-0.55	1.11	1.10	.48
18	I find it difficult to understand the material delivered by the teacher even though the explanation is repeated	MC4	-0.85	1.27	1.35	.18
19	I am not able to give responses or answers appropriately when the teacher asks me questions	MC5	0.93	0.78	0.78	.57
20	I don't ask questions when I don't understand the material presented by the teacher	MC6	0.12	1.12	1.13	.54
21	can find an easier solution to solving math problems	MEf1	0.40	0.95	0.95	.51
22	I can explain the problem-solving solutions I find to other students appropriately	MEf2	0.39	0.79	0.77	.56
23	I am not able to explain the solution to the problem solving that I find to other students appropriately	MEf3	0.92	0.73	0.75	.57
24	I have no interest in finding solutions to math problems	MEf4	0.66	1.07	1.09	.62
25	I tried to find various solutions from different sources during the discussion	MI1	-1.05	0.98	0.97	.43
26	I feel happy when learning mathematics applies the discussion system because I will get various solutions	MI2	-1.00	1.19	1.17	.43
27	I help other students who have difficulty doing math problems	MI3	0.07	1.03	1.03	.54
28	I am not happy if my group mates do not accept my opinion SO - Mean Squared: PT-Measure CORR - Point-Mea	MI4	0.13	1.66	1.66	.24

Note: MNSQ = Mean Squared; PT-Measure CORR. = Point-Measure Correlation

Table 3 shows that the MNSQ infit value for each item lies between 0.71 and 1.66 (with the criteria for an average MNSQ infit value being from 0.5 to 2.0), so 28 items are suitable for measuring the sociomathematical norm scale. Furthermore, Table 3 shows the correlation value of the 24 items, indicating more than 0.4, which means that the items can be used to measure the sociomathematical norm scale. At the same time, things with MEx4, MC4, and MI4 codes have a correlation value of less than .40. Nevertheless, the four items have MNSQ values following the criteria. So, overall, 28 items are considered to fulfil the model assessed at an appropriate and productive level for measuring the sociomathematical norm scale.

Furthermore, it shows each item's parameter difficulty by analyzing the logit value, as shown in Figure 1.

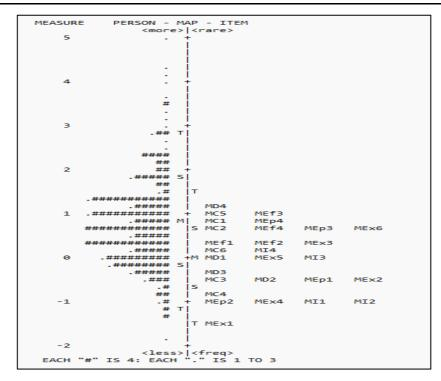


Figure 1. Person Item Map Sociomathematical Norm

Figure 1 shows the logit value of each item of the sociomathematical norm instrument. Items with code MEx1 with the editorial "I have paid attention to the teacher while explaining the material" are the lowest items, so they have a low difficulty level or are easy for respondents to answer. The item with the MD4 code with the editorial "I am waiting for solutions from other students in working on the questions given by the teacher" has the highest logit value, meaning that the respondent has difficulty being answered. Overall, Figure 1 shows the logit value of each item, which is equally distributed in terms of the problem.

To verify the goodness of fit value of the category response, it is shown through the item response curve, as shown in Figure 2.

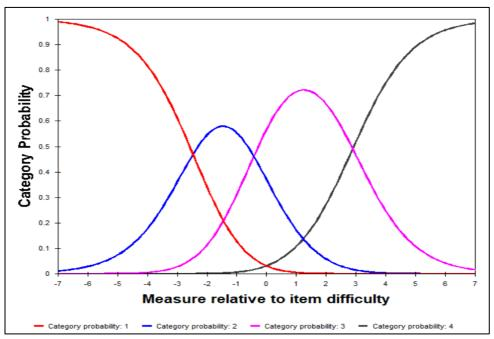


Figure 2. Response Item Category Curve

Figure 2 shows the sociomathematical norm curve's value, consisting of a Likert scale with four answers on the appropriate item response category curve. It can be seen that the rating scale looks different in each category, and there is an interaction between the scales, which indicates a relatively consistent interval scale.

# Confirmatory Factor Analysis

The confirmation model for the sociomathematical norm factor can be seen in the following Figure 3. The results of the analysis of the norm sociomathematical factor confirmation model show  $\chi 2/df = 0.971 \le 3.0$ , CFI = 0.935  $\ge 0.90$ , TLI =  $0.912 \ge 0.90$ , IFI =  $0.905 \ge 0.90$ , AGFI =  $0.914 \ge 0.80$ , and RMSEA) =  $0.0036 \le 0.08$ . These results show that the model is at a suitable validation level.

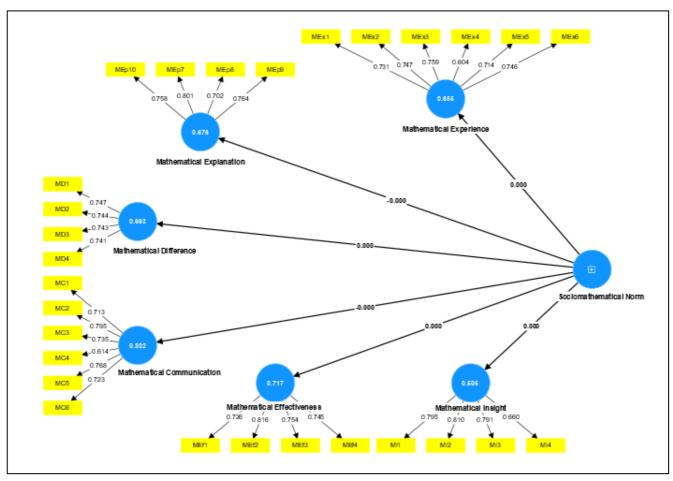


Figure 3. The Confirmatory Factor Analysis of the Sociomathematical Norm Model With SmartPLS

Test of Validity: Convergent, Discriminant, and Concurrent

Analysis of the convergent validity of the sociomathematical norm items is carried out by analyzing the factor loading of each item. Table 4 shows the results of the factor loading analysis for each item.

Table 4. Results of Convergent Validity Analysis of Sociomathematical Norm Instruments

Numbers	Items	Outer	Explanat	Numbers	Items	Outer	Explanation
Item	Code	Loading	ion	Item	Code	Loading	
1	MEx1	0.731	V	15	MC1	0.713	V
2	MEx2	0.747	V	16	MC2	0.795	V
3	MEx3	0.759	V	17	MC3	0.735	V
4	MEx4	0.604	NV	18	MC4	0.614	NV
5	MEx5	0.714	V	19	MC5	0.768	V
6	MEx6	0.748	V	20	MC6	0.723	V
7	MEp1	0.758	V	21	MEf1	0.720	V
8	MEp2	0.801	V	22	MEf2	0.816	V
9	MEp3	0.702	V	23	MEf3	0.754	V
10	MEp4	0.764	V	24	MEf4	0.745	V
11	MD1	0.747	V	25	MI1	0.795	V
12	MD2	0.744	V	26	MI2	0.810	V
13	MD3	0.743	V	27	MI3	0.791	V
14	MD4	0.741	V	28	MI4	0.660	NV

Note: V= Valid and NV=Not Valid

Table 4 shows that of the 28 items of the sociomathematical norm instrument, 25 items have a loading factor value > 0.700, which means they can be declared valid. The three items, which include MEx4, MC4, and MI4, have a factor loading value of < .700 even though each is more than .600, which means the three items are invalid. Furthermore, to show the validity for each item by showing AVE, as shown in Table 5.

Table 5. Concurrent Validity Analysis with Average Variance Extracted (AVE)

Indicators	AVE	Rule of thumb	Explanation
MEx	.571	> 0.500	V
MEp	.573	> 0.500	V
MD	.553	> 0.500	V
MC	.574	> 0.500	V
MEf	.579	> 0.500	V
MI	.678	> 0.500	V

Note: V=Valid

Table 5 shows the AVE value for each indicator of the sociomathematical norm > 0.500, meaning each indicator can be considered valid. Thus, the instrument is supported by each item that can measure each indicator. Furthermore, discriminant validity analysis is carried out to ensure that each concept from each latent model is different from the other variables. Validity testing is conducted to determine how precisely a measuring instrument performs its measurement function. The discriminant validity results using the Fornell & Larcker criterion values can be seen in Table 6.

Table 6. Discriminant Validity: Fornell & Larcker Criterion

	MC	MD	MEf	MEx	МЕр	MI
MC	.727					
MD	.692	.744				
MEf	.721	.672	.761			
MEx	.642	.560	.603	.719		
MEp	.675	.611	.664	.640	.757	
MI	.581	.559	.558	.444	.461	.767

Table 6 shows the Fornell & Larcker Criterion values on the diagonal with higher values below so that it can be concluded that each item of the sociomathematical norm instrument has accuracy in its measurement function. In addition, Table 7 shows the correlation between sociomathematical norm indicators showing a significant correlation.

Table 7. Correlation Between Sociomathematical Norm Indicators

<b>Correlation Between Indicators</b>	r	p-value	Interpretation
MEx <=> MEp	.640	<.000	Sig.
$MEx \le MD$	.560	<.001	Sig.
$MEx \le MC$	.642	<.000	Sig.
MEx <=> MEf	.603	<.000	Sig.
$MEx \le MI$	.444	<.001	Sig.
MEp <=> MD	.611	<.001	Sig.
MEp <=> MC	.675	<.000	Sig.
MEp <=> MEf	.684	<.000	Sig.
MEp <=> MI	.641	<.000	Sig.
$MD \le MC$	.692	<.000	Sig.
MD <=> MEf	.627	<.000	Sig.
$MD < \Rightarrow MI$	.559	<.001	Sig.
MC <=> MEf	.721	<.000	Sig.
$MC \iff MI$	.581	<.001	Sig.
MEf <=> MI	.558	<.001	Sig.

Note: Sig = Significant

Table 7 above shows that each sociomathematical norm indicator has a positive correlation. This shows that each indicator contributes positively to the sociomathematical norm. Thus, the developed indicators can be used to measure sociomathematical norms.

Test of Reliability

Instrument reliability testing was conducted by looking at Cronbach's alpha and composite reliability values. The results of reliability testing can be seen in Table 8.

Table 8. R	Result of Re	liabil	ity Test
------------	--------------	--------	----------

Indicators	Cα	CR	Rule of thumb	Explanation
MEx	.750	.752	> .700	Rel.
MEp	.752	.756	> .700	Rel.
MD	.731	.731	> .700	Rel.
MC	.814	.818	> .700	Rel.
MEf	.756	.759	> .700	Rel.
MI	.764	.765	> .700	Rel.

Note:  $C\alpha$  = Cronbach's alpha, CR = Composite reliability, Rel. = Reliabel

Table 8 shows that  $C\alpha$  for each indicator is > .70, and the CR for each indicator is > .70. This can be interpreted that each item of sociomathematical norms is declared reliable. Furthermore, by analyzing the RASCH model, overall, the reliability of the sociomathematical norm instrument can be seen in Figure 4.

PERS	ON 493	3 INPUT	493 MEASU	RED	IN	FIT	OUTF	ΙT
	TOTAI	COUNT	MEASU	RE REALSE	DSHMI	ZSTD	DSMMO	ZSTD
MEAN	79.	9 28.0		77 .37	1.00	4	1.00	4
P.SD	9.0	9 .0	1.	03 .10	.78	2.3	.79	2.3
REAL	RMSE	.38 TRUE SD	.96	SEPARATION	2.52 PE	RSON REI	.IABILITY	.86
ITEM	28	INPUT	<b>28 MEASURE</b>	D	IN	FIT	OUTF	ΙT
	TOTAI	COUNT	MEASU	RE REALSE	DSHMI	ZSTD	DSMMO	ZSTD
	1390.0	5 493.0		00 .08	1.00	3	1.00	2
MEAN	447	3 .0	_	73 .01	.23	3.4	.24	3.5
MEAN P.SD	117.3	,						

Figure 4. Result of Reliability Test With RASCH Model Analysis

Figure 4 shows the reliability value of the sociomathematical norm item of .99 and the person's reliability of .86. Thus, the sociomathematical norm instrument is identified as a scale with very high reliability.

# Discussion

This study aims to establish and verify psychometric validity on a sociomathematical norms scale. Following the phrase, Sociomathematical norms are social norms that exist in mathematics class (Widodo et al., 2019, 2023), so that this norm leads more to the process of mathematical thinking (Dickes et al., 2020; Gülburnu & Gürbüz, 2022). This norm is an activity that does not only involve individual thought processes but also social interactions in the mathematics class. This norm implies the need for negotiation if there are differences in mathematical answers and differences in mathematical explanations. In addition, sociomathematical norms in learning mathematics can discipline students to obey mathematical rules, follow the interactions of learning mathematics and respect each other's opinions (Biza et al., 2015; Kang & Kim, 2016; Stephan, 2020; Widodo et al., 2020). This is what underlies the need to develop a sociomathematical norms instrument. By acquiring or adapting a measuring tool for sociomathematical norms, it is hoped that it will make it easier to observe sociomathematical norms that exist in students in mathematics classes and make it easier for students to perceive themselves about social norms in learning mathematics.

The research that has been carried out seeks to develop and validate the sociomathematical norm instrument in the form of a questionnaire. The sociomathematical norm questionnaire was developed by adapting the indicators developed by Yackel and Cobb (1996) and Kang and Kim (2016), including Instruments Indicators MEx, MEp, MD, MC, MEf, and MI. This study's results align with previous research, which justifies the factor analysis of sociomathematical norm observation instruments (Widodo et al., 2020).

Research related to sociomathematical norms focuses more on analyzing sociomathematical norms in learning mathematics (Dickes et al., 2020; Fukawa-Connelly, 2012; Güven & Dede, 2017; Kang & Kim, 2016; Maarif et al., 2022; McClain & Cobb, 2001; Partanen & Kaasila, 2015; Putri et al., 2015; Sánchez & García, 2014; Widodo et al., 2019). Besides that, the analysis of sociomathematical norms on mathematical skills was also mainly carried out in previous studies (Ningsih & Maarif, 2021; Rahmah & Khusna, 2023; Saskiya & Khusna, 2023). It was found that only one study focused on developing a sociomathematical norms measurement, namely research conducted by Widodo et al. (2020). Previous measuring instrument studies used sociomathematical norms observation sheets, differentiating this research from current research. Besides that, in the study conducted by Widodo, the variables: experience of mathematics, explanation of the mathematics, mathematical differences, and mathematical communication were used to form sociomathematical

norms, in contrast to the current research, which developed sociomathematical norms derived from Mathematical Experience (MEx), Mathematical Explanation (MEp), Mathematical Difference (MD), Mathematical Communication (MC), Mathematics Effectiveness (MEf), Mathematical Insight (MI).

The study results show that the item coded MEx1 with the editorial "I have paid attention to the teacher while explaining the material" is the lowest item. Hence, it has a low difficulty level, or in other words, it is easy for the respondent to answer. This condition can occur if one of the following conditions is met. First, items have meanings that have multiple linguistic interpretations or ambiguity. Ambiguity is the double meaning of a sentence uttered by someone so that it is doubtful (Bialystok & Shapero, 2005; Trueswell & Tanenhaus, 1994) or completely not understood by another person (Veale, 2014). Ambiguity can occur because the structure of phrases and sentences is inappropriate, and changes in the formation of words used in a sentence are not appropriate (Trueswell & Tanenhaus, 1994). This condition makes the subject confused because there is more than one sentence. The effect is that the student is confused in determining the appropriate answer to the subject's condition (Just & Carpenter, 2013; Slattery et al., 2013).

For this reason, in preparing the items of a research instrument, it is hoped that there will be no ambiguity. Second, all students' answers lead to one solution. This is in line with research conducted by Satrio (2008) that in social research involving questionnaires in the form of closed questions with answer choices provided, respondents are often "forced" to choose the answers provided because they do not have other answer choices. This forced condition results in the possibility that all students' responses refer to the same choice.

Item Code Mex1, the subject tends to answer according to the facts on the ground and the existing learning culture. This condition causes all students to give answers that lead to one solution. Context pays attention to the context of understanding different material. The context of paying attention does not necessarily mean that students understand. It's different if students understand. Students are more likely to pay attention to the material taught by the teacher in mathematics class. Students in the classroom learning process are always required to pay attention and understand the concept being conducted by the teacher so that when faced with these statements, students are easy to answer. These findings align with the previous study, which revealed teacher variations in teaching would attract students' attention and encourage students to provide quick responses in each mathematics lesson (Lan et al., 2009). In addition, the results of the previous study revealed that developing sociomathematical norms on aspects of mathematical experience shows that students' attention to most students can focus when the teacher is explaining math material in class (Ningsih & Maarif. 2021).

Items with the MD4 code with the editor "I am waiting for solutions from other students in working on the questions given by the teacher" have the highest logit value and mean that the respondent has difficulty answering the item. These conditions indicate that making decisions on statements to wait for solutions to problem solving from other people needs consideration. In learning mathematics, it is not uncommon for students to wait for confirmation of their classmates' ideas. This is in line with the results of previous research, which revealed that only 7% of the respondents could accept other friends' solutions while solving mathematical problems (Ningsih & Maarif, 2021). In line with this research, the different results show that in the process of mathematical representation, students experience a tendency to wait for the opinions of other participants to be compared with the results of the solutions that have been constructed (Renaldy & Maarif, 2022). Overall, Figure 1 shows the logit value of each item, which is equally distributed in terms of difficulty. These conditions indicate that the instrument is good at estimating the answers from respondents. This follows what previous researchers said: a measurement scale with an even difficulty level suggests that the instrument can differentiate solutions from respondents (Kim, 2023).

Furthermore, the concurrent validity test shows that of the 28 items of the sociomathematical norm instrument, 25 items are said to be valid. Three items include (1) I never paid attention to the teacher while explaining the material, which is contained in the indicator of MEx or Mathematical Experience; (2) I find it challenging to understand the material delivered by the teacher even though the explanation is repeated, which is contained in the indicator MC or Mathematical Communication, and (3) I am not happy if my group mates do not accept my opinion, which is contained in the indicator MC or Mathematical Insight has a loading factor value < .700. Even so, each factor loading value of more than 0.600 is valid. An instrument item can still be accepted if the loading factor is between .500 and .69 (Ghozali & Fuad, 2014).

Concurrent validity shows that each sociomathematical norm indicator is validated in the AVE analysis so that the instrument can measure sociomathematical norms. These results align with the previous research that validated sociomathematical norm indicators, including MEx, MEp, MD, and MC (Widodo et al., 2020). Furthermore, the discriminant validity results show the Fornell and Larcker Criterion values on the diagonal with higher values below, so it can be concluded that each item of the sociomathematical norm instrument has accuracy in its measurement function. Thus, the sociomathematical norm instrument that has been developed has been verified to have accuracy in its assessment. This aligns with research conducted by several previous studies (Kang & Kim, 2016; Ningsih & Maarif, 2021; Widodo et al., 2020).

The reliability test results showed that  $C\mathbb{R}$  for each indicator is > .70 and CR for each indicator is > .70. This can be interpreted that each item of the sociomathematical norms is declared reliable. Furthermore, the RASCH model analysis shows that  $\mathbb{C}^2$  for item reliability is .99 and person reliability is .86. Thus, the sociomathematical norm instrument is

identified as a very high-reliability scale, so it can be used to measure students' sociomathematical norms. This aligns with a previous study that confirmed sociomathematical norm indicators with reliable results (Widodo et al., 2020).

#### Conclusion

This study developed a measure for sociomathematical norms in learning mathematics by testing its validity and reliability. The research results show that the instrument of sociomathematical norm has been obtained and comes from variables: mathematical experience, mathematical explanation, mathematical difference, mathematical communication, mathematical effectiveness, and mathematical insight. This study provides findings that can be useful for the development of mathematics learning, especially sociomathematical norms, due to the compatibility of the analysis results using the model RASCH, Smart PLS, and AMOS. However, this study only involved students in two provinces, namely DKI Jakarta and West Java. Therefore, we hope that the findings of the sociomathematical norm instrument can be used and further developed to contribute to improving mathematics learning. In addition, knowledge of sociomathematical norms formed from these six variables can be used as an alternative to studying sociomathematical norms.

#### Recommendations

This research produces a sociomathematical norms instrument that can improve mathematics learning in the classroom. The study results showed that the sociomathematical norms instrument consisted of 25 valid and reliable items. Based on the results of this study, we recommend teachers use the sociomathematical norms instrument to measure social abilities (student affective aspects) in learning and mathematics classrooms. In addition, this instrument can be used as an alternative to measuring sociomathematical norms for researchers in sociomathematical norms.

#### Limitations

Several research limitations have been carried out in developing sociomathematical norm instruments. First, the research that has been done uses a sample of high school students, so it is limited in generalization. Therefore, in further study, we recommend validating the sociomathematical norm instrument with a more extensive and varied sample for all levels of education. Second, there are three sociomathematical norm items with a loading factor value of < .70, so these three items need to be re-analyzed regarding the editorial to be more easily understood by respondents. Third, the analysis of validity and reliability using the RASCH, Smart PLS, and Amos models that have been carried out still has weaknesses, so it is necessary to verify the reliability of the test-retest. Fourth, research on validating sociomathematical norm instruments has not examined comparisons between gender and educational levels. So that further analysis can be carried out to compare sociomathematical norms based on gender and status of education.

### Acknowledgements

We would like to thank all those who have assisted in carrying out this research, especially institutions that provide material and immaterial support for the smooth running of this research, such as Universitas Muhammadiyah Prof. Dr. HAMKA Jakarta and Universitas Sarjanawiyata Tamansiswa, Yogyakarta.

# **Conflict of Interest**

The authors have no conflict of interest to declare.

# **Authorship Contribution Statement**

Maarif: Conceptualization, design, editing/reviewing, supervision, final approval. Soebagyo: Conceptualization, design, analysis/interpretation, writing. Pradipta: Editing/reviewing, supervision, final approval. Widodo: Editing/reviewing, critical revision of manuscript, supervision, final approval.

#### References

- Ab Hamid, M. R., Sami, W., & Mohmad Sidek, M. H. (2017). Discriminant validity assessment: Use of Fornell & Larcker criterion versus HTMT criterion. Journal of Physics: Conference Series, 890, Article 012163. https://doi.org/10.1088/1742-6596/890/1/012163
- Apsari, R. A., Sripatmi, S., Putri, R. I. I., Hayati, L., & Sariyasa, S. (2020). From less to more sophisticated solutions: A sociomathematical norms to develop students' self-efficacy. In Gunawan, L. R. T. Savalas, L. Thohir, S. Hadisaputra, Amrullah, L. Herayanti, D. S. Elmiana, B. S. Handayani, K. Yusra, Syafruddin, Imran, Fathoroni, D. Mardha, & F. Yahya (Eds), Proceeding of the 1st annual conference on education and social sciences, Mataram, Indonesia (pp. 286-290). Atlantis Press. https://doi.org/10.2991/assehr.k.200827.072
- Arroyo, I., Woolf, B. P., Burelson, W., Muldner, K., Rai, D., & Tai, M. (2014). A multimedia adaptive tutoring system for mathematics that addresses cognition, metacognition and affect. International Journal of Artificial Intelligence in Education, 24, 387-426. https://doi.org/10.1007/s40593-014-0023-y

- Atmoko, A., Hambali, I. M., & Barida, M. (2022). Applying the Rasch model to develop the religious motivation scale for Junior high school students in the new normal era in Indonesia. *Pegem Journal of Education and Instruction*, 12(1), 142-148. https://doi.org/10.47750/pegegog.12.01.13
- Baker, A. (2009). Mathematical explanation in science. The British Journal for the Philosophy of Science, 60(3), 611-633. https://doi.org/10.1093/bjps/axp025
- Bialystok, E., & Shapero, D. (2005). Ambiguous benefits: The effect of bilingualism on reversing ambiguous figures. Developmental Science, 8(6), 595-604. https://doi.org/10.1111/j.1467-7687.2005.00451.x
- Biza, I., Nardi, E., & Joel, G. (2015). Balancing classroom management with mathematical learning: Using practice-based task design in mathematics teacher education. Mathematics Teacher Education and Development, 17(2), 182-198. https://bit.lv/3Zdu2mZ
- Brendefur, J., & Frykholm, J. (2000). Promoting mathematical communication in the classroom: Two preservice teachers' practices. conceptions and Journal of **Mathematics** Teacher Education, 125-153. https://doi.org/10.1023/A:1009947032694
- Cheah, J.-H., Sarstedt, M., Ringle, C. M., Ramayah, T., & Ting, H. (2018). Convergent validity assessment of formatively measured constructs in PLS-SEM: On using single-item versus multi-item measures in redundancy analyses. Journal Contemporary Hospitality Manaaement. International of 30(11), 3192-3210. https://doi.org/10.1108/IJCHM-10-2017-0649
- Code, W., Merchant, S., Maciejewski, W., Thomas, M., & Lo, J. (2016). The mathematics attitudes and perceptions survey: An instrument to assess expert-like views and dispositions among undergraduate mathematics students. International Journal of Mathematical Education in Science and Technology, https://doi.org/10.1080/0020739X.2015.1133854
- Denton, J. (2017). Working with the IMPaCT taxonomy: Encouraging deep and varied questioning in the mathematics classroom [Doctoral Dissertation, University of Warwick.]. Retrieved from https://bit.ly/3PcuVYv
- Dickes, A. C., Farris, A. V., & Sengupta, P. (2020). Sociomathematical norms for integrating coding and modeling with elementary science: A dialogical approach. Journal of Science Education and Technology, 29, 35-52. https://doi.org/10.1007/s10956-019-09795-7
- Fan, C.-W., Chang, K.-C., Lee, K.-Y., Yang, W.-C., Pakpour, A. H., Potenza, M. N., & Lin, C.-Y. (2022). Rasch modeling and differential item functioning of the self-stigma scale-short version among people with three different psychiatric disorders. International Journal of Environmental Research and Public Health, 19(14), Article 8843. https://doi.org/10.3390/ijerph19148843
- Francisco, J. M. (2013). Learning in collaborative settings: Students building on each other's ideas to promote their mathematical understanding. Educational Studies in Mathematics, 82, 417-438. https://doi.org/10.1007/s10649-012-9437-3
- Fukawa-Connelly, T. (2012). Classroom sociomathematical norms for proof presentation in undergraduate in abstract algebra. Journal of Mathematical Behavior, 31(3), 401-416. https://doi.org/10.1016/j.jmathb.2012.04.002
- Gearing, N. V., & Hart, L. C. (2019). The impact of adding written discourse to six year olds' mathematics explanations within a Problem-Based Learning Unit. European Journal of STEM Education, 4(1), Article https://doi.org/10.20897/ejsteme/3952
- Ghazali, N. H. C. M., Hamzah, M., Abdullah, N., & Zaini, S. H. (2019). Validation of an instrument to measure the feedback conceptions scale. International Journal of Academic Research in Business and Social Sciences, 9(7), 55-64. https://doi.org/10.6007/IJARBSS/v9-i7/6091
- Ghozali, I., & Fuad. (2014). Struktural equation modeling: Teori, konsep, dan aplikasi dengan program LISREL [Structural equation modeling: Theory, concepts, and applications with the LISREL program]. Diponegoro University.
- Gülburnu, M., & Gürbüz, R. (2022). Investigation of effects of negotiations of sociomathematical norms on mathematical skills. process The Journal of **Educational** Research, 115(2), 161–172. https://doi.org/10.1080/00220671.2022.2074949
- Güven, N. D., & Dede, Y. (2017). Examining social and sociomathematical norms in different classroom microcultures: Mathematics teacher education perspective. Educational Sciences: Theory & Practice/Kuram ve Uygulamada Egitim Bilimleri, 17(1), 265-292.
- Hermanda, A., Sumarwan, U., & Tinaprillia, N. (2019). The effect of social media influencer on brand image, self-concept, and purchase intention. Journal of Consumer Sciences, 4(2), 76-89. https://doi.org/10.29244/jcs.4.2.76-89

- Heyd-Metzuyanim, E. (2015). Vicious cycles of identifying and mathematizing: A case study of the development of mathematical failure. Journal of the Learning Sciences, 24(4). 504-549. https://doi.org/10.1080/10508406.2014.999270
- Just, M. A., & Carpenter, P. A. (2013). The intensity dimension of thought: Pupillometric indices of sentence processing. In M. A. Just & P. A. Carpenter (Eds), Reading and language processing (pp. 182-211). Psychology Press.
- Kandel, H., Pesudovs, K., Ferdi, A., Mills, R., Chen, J. Y., Watson, A., Poon, A., Downie, L. E., & Watson, S. L. (2020). Psychometric properties of the keratoconus outcomes research questionnaire: A save sight keratoconus registry study. Cornea, 39(3), 303-310. https://doi.org/10.1097/ICO.000000000002169
- Kang, S. M., & Kim, M. K. (2016). Sociomathematical norms and the teacher's mathematical belief: A case study from a Korean in-service elementary teacher. Eurasia Journal of Mathematics, Science and Technology Education, 12(10), 2733-2751. https://doi.org/10.12973/eurasia.2016.1308a
- Karakus, M., Ersozlu, Z., Usak, M., & Ocean, J. (2021). Self-efficacy, affective well-being, and intent-to-leave by science and mathematics teachers: A structural equation model. Journal of Baltic Science Education, 20(2), 237-251. https://doi.org/10.33225/jbse/21.20.237
- Kaur, G., Sharma, J., & Lamba, T. (2012). Exploring the impact of total quality service on bank employees' organisational commitment. Asian Journal on Quality, 13(3), 268-293. https://doi.org/10.1108/15982681211287801
- Khamis, M. R., Mohd, R., Salleh, A. M., & Nawi, A. S. (2014). Do religious practices influence compliance behaviour of business zakat among SMEs? Journal of Emerging Economies and Islamic Research, 2(2), 25-40. https://doi.org/10.24191/jeeir.v2i2.9622
- Kim, S. H. (2023). A psychometric validation of the Korean version of Disaster Response Self-Efficacy Scale for nursing students. International Journal of Environmental Research and **Public** Health, https://doi.org/10.3390/ijerph20042804
- Lan, X., Ponitz, C. C., Miller, K. F., Li, S., Cortina, K., Perry, M., & Fang, G. (2009). Keeping their attention: Classroom practices associated with behavioral engagement in first grade mathematics classes in China and the United States. Early Childhood Research Quarterly, 24(2), 198-211. https://doi.org/10.1016/j.ecresg.2009.03.002
- Levenson, E., Tirosh, D., & Tsamir, P. (2009). Students' perceived sociomathematical norms: The missing paradigm. The Journal of Mathematical Behavior, 28(2-3), 171-187. https://doi.org/10.1016/j.jmathb.2009.09.001
- Lim, W., Yoon, H., Bae, Y., & Kwon, O. N. (2023). The development of sociomathematical norms in the transition to tertiary exam-oriented individualistic mathematics education in an East Asian context. Educational Studies in Mathematics, 113, 57-78. https://doi.org/10.1007/s10649-022-10203-y
- Lomibao, L. S., Luna, C. A., & Namoco, R. A. (2016). The influence of mathematical communication on students' mathematics performance and anxiety. American Journal of Educational Research, 4(5), 378-382.
- Maarif, S., Alyani, F., & Pradipta, T. R. (2020). The implementation of self-explanation strategy to develop understanding proof in geometry. Journal of Research and Advances in Mathematics Education, 5(3), 262-275. https://doi.org/10.23917/jramathedu.v5i3.9910
- Maarif, S., Oktarina, N., Sessu, S., Sulistyowati, F., & Utami, W. B. (2022). Sociomathematical norms in online learning in the COVID-19 pandemic period. *International Journal of Evaluation and Research in Education*, 11(4), 1673–1686. https://doi.org/10.11591/ijere.v11i4.23046
- Maarif, S., Perbowo, K. S., Noto, M. S., & Harisman, Y. (2019). Obstacles in constructing geometrical proofs of mathematicsteacher-students based on Boero's proving model. Journal of Physics: Conference Series, 1315, Article 012043. https://doi.org/10.1088/1742-6596/1315/1/012043
- Martin, R. C., Gerstenecker, A., Hebert, K., Triebel, K., & Marson, D. (2022). Assessment of testamentary capacity in older adults: Description and initial validation of a standardized interview instrument. Archives of Clinical Neuropsychology, 37(6), 1133-1147. https://doi.org/10.1093/arclin/acac053
- Matheny, L. M., & Clanton, T. O. (2020). Rasch analysis of reliability and validity of scores from the foot and ankle ability measure (FAAM). Foot and Ankle International, 41(2), 229-236. https://doi.org/10.1177/1071100719884554
- Matranga, A., & Silverman, J. (2022). Documenting two emerging sociomathematical norms for examining functions in mathematics teachers' online asynchronous discussions. Journal of Mathematics Teacher Education. Advance online publication. https://doi.org/10.1007/s10857-022-09563-2
- McClain, K., & Cobb, P. (2001). An analysis of development of sociomathematical norms in one first-grade classroom. Journal for Research in Mathematics Education, 32(3), 236–266. https://doi.org/10.2307/749827

- Mohajan, H. K. (2017). Two criteria for good measurements in research: Validity and reliability. Annals of Spiru Haret *University. Economic Series*, 17(4), 59-82. https://doi.org/10.26458/1746
- Morrison, S., Venkat, H., & Askew, M. (2021). Journeys towards sociomathematical norms in the Foundation Phase. South African Journal of Childhood Education, 11(1), Article a927. https://doi.org/10.4102/sajce.v11i1.927
- Muniandy, U. C. K. A., Zulnaidi, H., & Halili, S. H. (2023). Validity and reliability of the Situational Motivational Scale (SIMS) instrument: Using Rasch model and Amos. Malaysian Online Journal of Educational Sciences, 11(1), 34-46. https://bit.ly/3ZfEp9Z
- Muslihin, H. Y., Suryana, D., Suherman, U., & Dahlan, T. H. (2022). Analysis of the reliability and validity of the selfdetermination questionnaire using Rasch model. International Journal of Instruction, 15(2), 207-222. https://doi.org/10.29333/iji.2022.15212a
- Ningsih, A. W., & Maarif, S. (2021). Analysis of sociomathematical norms in mathematics learning at 113 junior high school. Wacana Akademika: Majalah Ilmiah Kependidikan, 5(1), 43-50. https://doi.org/10.30738/wa.v5i1.9966
- Ozdemir Baki, G., & Kilicoglu, E. (2023). Social and socio-mathematical norms constructed by teachers in classes through the development of noticing skills. *International Electronic Journal of Mathematics Education*, 18(1), Article em0723. https://doi.org/10.29333/iejme/12649
- Partanen, A.-M., & Kaasila, R. (2015). Sociomathematical norms negotiated in the discussions of two small groups investigating calculus. International Journal of Science and Mathematics Education, 13, 927-946. https://doi.org/10.1007/s10763-014-9521-5
- Purnomo, Y. W., Pramudiani, P., Aziz, T. A., Kaur, A., Ismail, S. N., & Nuriadin, I. (2020). Indonesian teachers beliefs on the gap between educational research and practice. Australian Journal of Teacher Education, 45(12), 24-42. https://doi.org/10.14221/ajte.202v45n12.2
- Purwanto, A., Haque, M. G., Sunarsih, D., & Asbari, M. (2021). The role of brand image, food safety, awareness, certification on halal food purchase intention: An empirical study on Indonesian consumers. *Journal of Industrial Engineering and* Management Research, 2(3), 42-52.
- Putri, R. I. I., Dolk, M., & Zulkardi. (2015). Professional development of PMRI teachers for introducing social norms. Indonesian Mathematical Society Journal on Mathematics Education, 6(1), 11-19. https://bit.ly/48os9I7
- Rahmah, F., & Khusna, H. (2023). Analisis sociomathematical norm peserta didik tingkat SMP berdasarkan kemampuan pemecahan masalah matematis [Analysis of sociomathematical norms for junior high school students based on mathematical problem solving abilities]. Euclid, 10(1), 88-106. https://bit.ly/46793EI
- Renaldy, Y., & Maarif, S. (2022). Analysis study of mathematical representation skills of high school students seen from the perspective of sociomathematical norms. Edumaspul: Jurnal Pendidikan, https://doi.org/10.33487/edumaspul.v6i2.3703
- Sánchez, V., & García, M. (2014). Sociomathematical and mathematical norms related to definition in pre-service primary teachers' discourse. Educational Studies in Mathematics, 85, 305-320. https://doi.org/10.1007/s10649-013-9516-
- Saskiya, A. N., & Khusna, H. (2023). Analisis aspek norma sosiomatematik berdasarkan kemampuan berpikir kreatif matematis [Analysis of aspects of socio-mathematical norms based on the ability to think creatively mathematically]. FIBONACCI: Jurnal Pendidikan Matematika dan Matematika, 9(1), 13-26. https://bit.ly/3NVXdXm
- Satrio, R. M. B. E. (2008). Pengaruh urutan pertanyaan kuesioner terhadap kecenderungan jawaban responden pendeteksian differential item function (DIF) pada kuesioner jajak pendapat [The influence of questions order to respon tendency detection of differential item function (DIF) in public opinion polling questionnaire]. [Master thesis, Universitas Indonesia]. Universitas Indonesia Library. https://bit.ly/30WgzeU
- Savuran, R., & Akkoç, H. (2023). Examining pre-service mathematics teachers' use of technology from a sociomathematical norm perspective. International Journal of Mathematical Education in Science and Technology, 54(1), 74-98. https://doi.org/10.1080/0020739X.2021.1966529
- Slattery, T. J., Sturt, P., Christianson, K., Yoshida, M., & Ferreira, F. (2013). Lingering misinterpretations of garden path sentences arise from competing syntactic representations. Journal of Memory and Language, 69(2), 104-120. https://doi.org/10.1016/j.jml.2013.04.001
- Stephan, M. (2020). Sociomathematical norms in mathematics education. In S. Lerman (Ed.), Encyclopedia of mathematics education (pp. 802-805). Springer. https://doi.org/10.1007/978-3-030-15789-0 143
- Syensson, C., & Wester, R. (2022). Socio-mathematical norms regulate whole-class discussion. In J. Hodgen, E. Geraniou, & F. Ferretti (Eds), Proceedings of the Twelfth Congress of the European Society for Research in Mathematics

- Education (CERME12) (Article hal-03745691). Free University of Bozen-Bolzano, Italy and ERME. https://hal.science/hal-03745691/document
- Tabatabaee-Yazdi, M., Motallebzadeh, K., Ashraf, H., & Baghaei, P. (2018). Development and validation of a teacher success questionnaire using the rasch model. International Journal of Instruction, 11(2), https://doi.org/10.12973/iji.2018.11210a
- Thompson, P. W. (2013). Experience, problem solving, and learning mathematics: Considerations in developing mathematics curricula. In E. A. Silver (Ed.), Teaching and learning mathematical problem solving (pp. 189–236). Routledge. https://doi.org/10.4324/9780203063545
- Trueswell, J. C., & Tanenhaus, M. K. (1994). Toward a lexicalist framework for constraint-based syntactic ambiguity resolution. In J. C Trueswell & M. K Tanenhaus (Eds), Perspectives on sentence processing (pp. 155-179). Psychology
- Veale, J. F. (2014). Edinburgh handedness inventory–short form: A revised version based on confirmatory factor analysis. Laterality: Asymmetries Brain Cognition, 19(2). 164-177. of Body, and https://doi.org/10.1080/1357650X.2013.783045
- Webb, M. E., Little, D. R., Cropper, S. J., & Roze, K. (2017). The contributions of convergent thinking, divergent thinking, and schizotypy to solving insight and non-insight problems. Thinking and Reasoning, 23(3), 235-258. https://doi.org/10.1080/13546783.2017.1295105
- Widodo, S. A., Turmudi, T., & Dahlan, J. A. (2019). Can sociomathematical norms be developed with learning media? Journal of Physics: Conference Series, 1315, Article 012005. https://doi.org/10.1088/1742-6596/1315/1/012005
- Widodo, S. A., Turmudi, T., Dahlan, J. A., Harini, E., & Sulistyowati, F. (2020). Confirmatory factor analysis sosiomathematics norm among junior high school student. International Journal of Evaluation and Research in Education, 9(2), 448-455. https://doi.org/10.11591/ijere.v9i2.20445
- Widodo, S. A., Turmudi, T., Dahlan, J. A., Watcharapunyawong, S., Robiasih, H., & Mustadin, M. (2023). The sociograph: Friendship-based group learning in the mathematics class. Infinity Journal, https://doi.org/10.22460/infinity.v12i1.p27-40
- Wigert, B. G. (2013). The influence of divergent and convergent problem construction processes on creative problem solving (Publication No. 3604561) [Doctoral dissertation, University of Nebraska at Omaha]. ProQuest Dissertations and Theses Global. https://bit.ly/3pUH1w0
- Wong, K. K.-K. (2013). Partial least squares structural equation modeling (PLS-SEM) techniques using SmartPLS. Marketing Bulletin, 24(1), 1–32. https://bit.ly/486wK10
- Wylie, R., & Chi, M. T. H. (2014). 17 the self-explanation principle in multimedia learning. The Cambridge Handbook of Multimedia Learning, 413-432. https://doi.org/10.1017/CB09781139547369.021
- Yackel, E., & Cobb, P. (1996). Sociomathematical norms, argumentation, and autonomy in mathematics. *Journal for* Research in Mathematics Education, 27(4), 458–477. https://doi.org/10.2307/749877
- Yackel, E., & Rasmussen, C. (2003). Beliefs and norms in the mathematics classroom. In G. C. Leder, E. Pehkonen, & G. Törner (Eds.), Beliefs: A hidden variable in mathematics education? (pp. 313-330). Springer. https://doi.org/10.1007/0-306-47958-3\_18
- Yun, S. M., & Kim, H.-B. (2015). Changes in students' participation and small group norms in scientific argumentation. Research in Science Education, 45, 465–484. https://doi.org/10.1007/s11165-014-9432-z
- Zembat, I. O., & Yasa, S. A. (2015). Using classroom scenarios to reveal mathematics teachers' understanding of sociomathematical norms. International Journal of Education in Mathematics, Science and Technology, 3(3), 242– 261. https://bit.lv/4887sAi
- Zhou, D., Liu, J., & Liu, J. (2021). Mathematical argumentation performance of sixth-graders in a Chinese rural class. International Journal of Education in Mathematics, Science and Technology, 9(2), https://doi.org/10.46328/IJEMST.1177